





The Ceiling Fan Company was founded in 2006 and has been the exclusive importer and distributor of Hunter fans in the UAE and Middle East ever since. The Ceiling Fan Company became a subsidiary of the UK-based Elstead Lighting Group in 2019.

We offer a comprehensive selection of ceiling fans, which now includes residential models by Kichler, as well as residential, commercial and industrial fans with dimensions up to 7.7m / 24 ft from Hunter.

Our mission is to ensure that our customers receive excellent products with remarkable service.

OUR PARTNERS



KICHLER.



INDOOR LIVING

Add a breath of fresh air to any room. Any size, any finish, any style... this collection turns ceiling fans into focal points you will love looking at in any room.

>> See more on page 19

OUTDOOR LIVING

Keep your cool outside. Our ceiling fans bring style and airflow to your favourite al fresco entertaining spaces. Each offers premium finishes and hardware designed to withstand the elements for years of worry-free performance.

>> See more on page 127





COMMECIAL AND INDUSTRIAL FANS

Hunter have been making ceiling fans for over 135 years and they put every ounce of their knowledge and technology into every fan. Their commercial and industrial offering is versatile and comes with the assurance of their legacy and superior quality.

>> See more on page 169

TOP THINGS TO CONSIDER WHEN CHOOSING YOUR CEILING FAN

IS THE FAN FOR INSIDE OR OUTSIDE?

There are some restrictions on where a ceiling fan can be placed, depending on how much moisture it will come into contact with. The icons below are used in this catalogue as a quick visual guide to help you know what fan you need.



All of our indoor / dry fans should be kept to areas where they will not come into contact with water, for example, indoor living spaces and bedrooms.



IP20 (Humid)

Ceiling fans with an IP20 / (Humid) rating can be used in moderate humidity areas, for example, if you have a room that has bi-fold doors that integrates with the outdoors when opened. They cannot withstand direct contact with water.



IP23 (Damp)

Ceiling fans with an IP23 / (Damp) rating can be used in high-humidity areas, like enclosed porches, sunrooms or utility rooms. They feature water-resistant, durable finishes and incorporate galvanised undercoating on all metal surfaces to protect against rusting. Also, their blades are made of either ABS plastic or sealed wood to ensure longevity against damp conditions.



IP44 (\\/ot)

Ceiling fans with an IP44 (Wet) rating can be used in open areas with direct exposure to sun, rain or water spray, like pergolas and open porches. They have highly durable finishes against rain and snow and include all-weather ABS plastic blades.



WHAT STYLE DO YOU WANT?

We have a variety of different styles and finishes in our collection, designed to fit all needs.

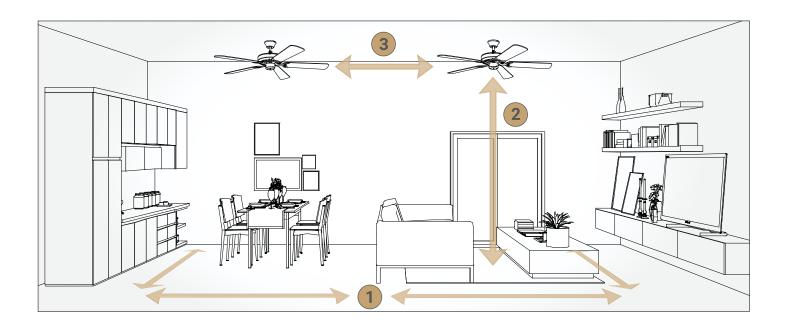
Our modern ceiling fans add a clean, understated look to open spaces. You can choose something more traditional to complement rooms with classic, elegant décor. Or blur the lines with a transitional ceiling fan that is simple and sophisticated with minimal ornamentation.





HOW BIG SHOULD THE FAN BE?

When choosing a ceiling fan, it is important to first identify the area you intend to cool. Always focus a fan over the spaces people will spend most of their time. As in the example below, this may mean two smaller fans will be better than one large one. There are some measurements you should take to be sure that you choose the right size fan, see below for our guidance.





Measure the length and the width of the room or space and then multiply e.g. 12ft (3.7m) long by 10ft (3m) wide = 120 square feet. (11.1m²). Once you know the size of your space, you can narrow your search to select size fans. See the table below for guidance.



Measure the height of your ceiling. Fans should have a minimum of 7ft (2.1m) clearance between the bottom of the fan blades and the floor. Many of our ceiling fans work with 8ft (2.4m) or 9ft (2.7m) ceilings. If your ceiling is higher, you will need an additional down rod.



Bear in mind that all ceiling fans should have at least 12" (30cm) clearance from any wall or object. If you choose to use multiple fans, make sure there is a distance of at least 39" (99cm) between the blade tips of one fan and the next.

ROOM SIZE	ROOM TYPE	BLADE SWEEP
90 sq. ft. (8m²) or less	Small bedroom or office, galley kitchen, outdoor applications	15" to 42" (38 - 107cm)
90 - 100 sq.ft (8 - 9m²)	Over a kitchen table, large walk-in closet, laundry room, small screened-in porch, outdoor applications	44" to 48" (112 - 122cm)
100 - 200 sq. ft (9 - 19m²)	Bedroom, larger kitchen, formal dining room, outdoor applications	50" to 54" (127 - 137cm)
200 – 300 sq. ft (19 - 27.87m²)	Great room, Large outdoor patio, Master suite, outdoor applications	56" to 65" (142 - 165cm) or multiple fans
Over 300 sq. ft (27.87m²)	Lobbies, Restaurants, Large open spaces	Over 65" (165cm +) or multiple fans

ECO-FRIENDLY LIGHTING

You may wish to combine overhead lighting with your ceiling fan. Some of our fans have integrated lights with LED modules that use very little energy.

Look out for the LED symbol on each product page to find these models.

All our other fans that come with lights can take replaceable (retrofit) LED bulbs, so you can choose to make them more eco-friendly.

LED





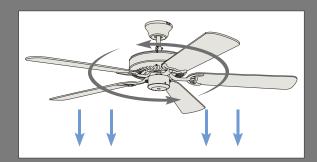
CUSTOMISATION

Some fans come with 2 sided blades so that you can customise the colour choice when you refresh your home décor.

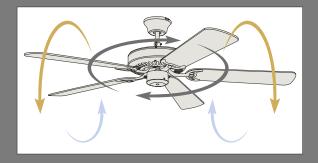
All semi-flush models can be extended with additional downrods to bring the fan lower in rooms with high ceilings. See **p164** for Kichler downrods and **p166** for Hunter downrods.

REDUCE ENERGY COSTS IN YOUR HOME

CIRCULATE AIR WITH THE SEASONS

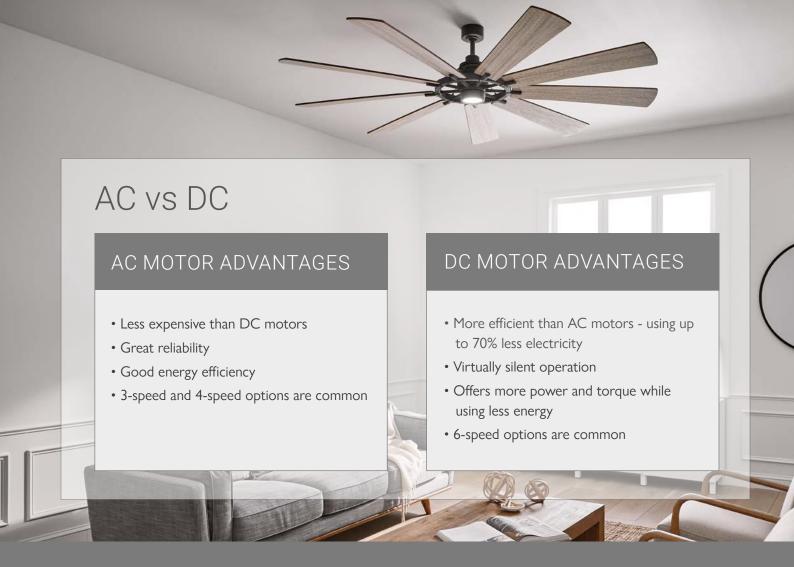


When its hot outside, set the fan to rotate in an anti-clockwise direction. The blades will push air down – creating a breeze or cooling effect. A fan can make you feel 4°C cooler than the temperature of your surroundings.



In the winter, set the fan to rotate clockwise. The blades will pull the air up and around, moving the warm air that rises to the ceiling back down to the living space.

The effect can help you adjust your thermostat $\pm 2.2^{\circ}$ C (4°F) during the Summer and $\pm 1.1^{\circ}$ C (2°F) in the Winter. This makes a fan the only money-saving appliance in your home as it contributes to lower energy costs. (This is not applicable in the same way to outdoor fans.)



CEILING FAN PERFORMANCE GUIDE

Throughout the catalogue, you will see detailed fan specifications with the table below included. This example is a quick guide to explain what each of the measures mean, and how to spot a fan with the right specifications for you.

 $\mbox{\bf AIRFLOW}$ is measured in Cubic Feet per Minute (CFM). The higher the airflow number, the more the air the fan is circulating.

POWER USAGE for your fan motor is measured in watts. The lower the watts, the less energy the fan consumes. DC motor ceiling fans are the most energy-efficient, using the least amount of wattage.

AIRFLOW EFFICIENCY gives you the total picture: dividing the fan's CFMs by the watts of power it consumes. The higher the airflow efficiency number, the more air the fan is moving per watt.

AIR PERFORMANCE					
AIRFLOW Cubic ft. per minute on high	7587				
POWER USAGE Watts on High (excludes lights)	34				
AIRFLOW EFFICIENCY Cubic ft. per minute per Watt	220				



SYMBOL GUIDE



This ceiling fan uses an AC (alternating current) motor.



This ceiling fan uses a DC (direct current) motor, meaning it uses less electricity.



DRY

This ceiling fan can be used in dry indoor locations only.

HUMID -



This ceiling fan can withstand damp or humid conditions. It should be used in indoor spaces which might be affected by outdoor conditions.



This ceiling fan has an IP rating of 20, meaning it is protected against dust and humidity.





This ceiling fan can withstand fair outdoor conditions and should be used in sheltered areas. It can still be used indoors.



This ceiling fan has an IP rating of 23, meaning it is protected against limited exposure to water spray.

WET



This ceiling fan can withstand wet outdoor conditions. It can still be used indoors.



This ceiling fan has an IP rating of 44, meaning it is protected against splashing water from any angle.




This ceiling fan comes fitted with an LED light source with low energy consumption.





This is the bladespan of the ceiling fan - its widest diameter. We provide the measurement in both centimetres and inches for ease of use.



TIME TO CHOOSE YOUR FAN

This table provides a quick glance over the basic details of our residential fans. It will help you quickly decide which is the right fan for you.

For our industrial and commercial fans (Trak, Titan & Eco), see page 168.

		Dime	nsion	s		tor pe		Location	Rating		Li	ght		uded sories	
Model	S	М	L	XL	AC	DC	Outdoor (Wet)	Outdoor (Damp)	Indoor (Humid)	Indoor (Dry)	Integrated LED	Replaceable Bulbs	Remote Control	Wall Control	Page No.
Ahrendale			•		•		•				•		•		130
Arcot	•				•					•		•	•		98
Bayport	•				•					•					112
Builder Elite		•			•					•					68
Cabo Frio		•			•				•					•	90
Canfield	•				•				•						120
Colerne		•			•					•	•		•		66
Dante	•				•					•		•	•		108
Eris			•		•		•				•		•		134
Ferron			•			•				•			•		26
Finley	•				•					•		•	•		116
Gentry				•		•			•		•		•		22
Gentry XL				•		•			•		•		•		20
Harmony		•			•					•		•	•		54
Hatteras Bay			•		•				•		•		•		50
Imari				•		•			•		•		•		24
Industrie II		•			•					•				•	78
Jade			•		•					•	•		•		36
Kevlar 42"	•				•		•								158
Kevlar 60"			•		•		•								132
Lehr				•		•	•						•		128
Lehr II		•				•	•						•		142
Link		•				•				•			•		53
Loki		•			•					•		•	•		86
Low Profile III	•	•			•					•					102
Patio		•			•			•				•	•		148
Maribel		•			•		•								144
Monarch II		•			•					•			•		62
Outdoor Elements II		•			•		•								138 / 150
Phree			•		•				•		•		•		40
Protos		•			•				•					•	82
Ridley II		•			•					•	•		•		64
Ried			•		•				•				•		44
Savoy		•			•					•					72
Seville II	•				•					•					104
Sola	•				•			•			•		•		160
Sonic		•			•			•		•		•	•		58
Stile	•				•					•		•	•		94
Terna	•				•					•	•	•	•		122
		•			•		•							•	154
Trimaran		•				•	•			•				•	30
Voya			•			•					•		•		
Xety			•		•					•	•		•		46
Zeus			•		•					•	•		•		32



ARCOT Brushed Nickel - 117cm p 101



ARCOT Fresh White - 117cm p 99



BAYPORT Antique Brass - 107cm p 114



BAYPORT White - 107cm p 115



BUILDER ELITE Brushed Nickel - 132cm p 69



BUILDER ELITE New Bronze - 132cm p 71



BUILDER ELITE Snow White - 132cm p 70



COLERNE Brushed Nickel - 132cm p 67



DANTE Brushed Nickel - 112cm p 110



DANTE Fresh White - 112cm p 111



FERRON Oil Brushed Bronze - 152cm p 28



FERRON Polished Nickel - 152cm p 29



FINLEY Brushed Nickel - 91cm p 119



FINLEY
Fresh White - 91cm
p 117



HARMONY Fresh White - 137cm p 57



HARMONY Matte Nickel - 137cm p 55



HARMONY Noble Bronze - 137cm p 56



INDUSTRIE II Brushed Chrome - 132cm p 80



INDUSTRIE II Graphite - 132cm p 81



INDUSTRIE II White - 132cm p 79



JADE - 60" Antique Pewter - 152cm p 38



JADE Brushed Nickel - 152cm p 39



JADE Oil Brushed Bronze - 152cm p 37



LINK
Polished Nickel - 137cm
p 53



LOKI Brushed Nickel - 132cm p 88



LOKI Fresh White - 132cm p 89



LOKI Matte Black - 132cm p 86-87



LOW PROFILE III White - 132 or 112cm p 103



MONARCH II Burnished Antique Pewter - 132cm p 63



RIDLEY II Natural Brass - 132cm p 65



SAVOY Amber Bronze - 132cm p 77



SAVOY Antique Brass - 132cm p 72



SAVOY Brushed Nickel - 132cm p 74



SAVOY White - 132cm p 75



SEVILLE II Antique Brass - 112cm p 106



SEVILLE II New Bronze - 112cm p 107



SEVILLE II Snow White - 112cm p 105



SONIC Brushed Nickel - 132cm p 61



SONIC White - 132cm p 60



STILE Matte Silver - 117cm p 96



STILE
Premier Bronze - 117cm
p 97



TERNA Brushed Nickel - 38cm p 124



TERNA Oil Brushed Bronze - 38cm p 125



VOYA Brushed Stainless Steel - 152cm p 31



XETY Brushed Nickel - 142cm p 49



XETY Olde Bronze - 142cm p 47



ZEUS Brushed Nickel - 152cm p 34



ZEUS White - 152cm p 35



CABO FRIO Antique Pewter - 132cm p 91



CANFIELD Brushed Nickel - 76cm p 121



CABO FRIO New Bronze - 132cm p 92



GENTRY XL Weathered Zinc - 216cm p 21



CABO FRIO Resort White - 132cm p 93



GENTRY Weathered Zinc - 165cm p 22-23





HATTERAS BAY
Burnished Antique Brass - 142cm
p 51



IMARI Satin Black - 165cm p 25



PHREE Brushed Nickel - 142cm p 42



PHREE White - 142cm p 43



PROTOS Fresh White - 132cm p 84



PROTOS Matt Black - 132cm p 85




RIED Anvil Iron - 142cm p 45



OUTDOOR FANS VISUAL INDEX



••





ERIS


Walnut - 152cm

p 136









OUTDOOR FANS VISUAL INDEX



OUTDOOR ELEMENTS II

New Bronze - 137cm p 140



OUTDOOR ELEMENTS II

Raw Aluminum - 137cm p 141









OUTDOOR ELEMENTS II

Weathered Brick - 132cm p 151



SOLA

Matte White - 86cm p 162





SOLA

Brushed Nickel - 86cm p 163





TRIMARAN

Fresh White - 132cm р 156







TRIMARAN

Premier Bronze - 132cm p 157









INDOOR CEILING FANS

Add a breath of fresh air to any room. Any size, any finish, any style... this collection turns ceiling fans into focal points you will love looking at in any room. There are many unique modern and traditional styles and some very interesting finishes.

CONTENTS

Gentry XL	20
Gentry	22
lmari	24
Ferron	26
Voya	30
Zeus	32
Jade	36
Phree	
Ried	44
Xety	46
Hatteras Bay	50
Link	52
Harmony	54
Sonic	58
Monarch II	62
Ridley II	64

Colerne	66
Builder Elite	68
Savoy	72
Industrie II	78
Protos	82
Loki	86
Cabo Frio	90
Stile	94
Arcot	98
Low Profile III	102
Seville II	104
Dante	108
Bayport	112
Finley	
Canfield	120
Terna	122
	_

















Code: KLF-GENTRY-85-WZ Finish: Weathered Zinc

INCLUDED FEATURES

Downrods $1 \times 152 \text{mm}$

Mounting Options Standard, Angled

Light Type $1 \times 14W$ LED, Integrated, Replaceable Module, Dimmable, 3000K, 80 CRI

Light Output 1300 lm

Light Glass Etched Cased Opal

INCLUDED CONTROLS



REMOTE CONTROL

- · 6 forward speeds, reverse & motor off
- lights on/off with fullrange dimming

FAN FEATURES

Mounting Slope/Pitch 18° Location Rating IP20 (Humid)

Hanging Weight 17kg

Body Material Steel

Warranty Limited Lifetime

MOTOR FEATURES

Motor Size/Type DC-165NL, DC

Amps 0.21 on High

RPM (High/Low) 70/35

BLADE SPECS

Blades (9) included

Pitch	14°
Material	Wood Veneer

Blade Finish

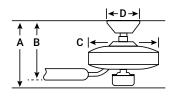


Weathered White Walnut (side 1)



Dark Walnut (side 2)

Min. Fixture Drop (from ceiling)	A: 42cm
Min. Blade Drop (from ceiling)	B: 36cm
Housing (width)	C: 18cm
Ceiling Canopy (width)	D: 15cm



AIR PERFORMANCE				
AIRFLOW Cubic ft. per minute on high	8785			
POWER USAGE Watts on High (excludes lights)	26.8			
AIRFLOW EFFICIENCY Cubic ft. per minute per Watt	300			



GENTRY 65" / 165cm bladespan

Massive in scale and size, Gentry knows how to make an impact – both visually and with impressive airflow. The nine-blade design creates a stunning visual effect on or off. Your choice of industrial era-inspired finish combinations provide styles that fit with modern, classic or rustic settings. The dimmable LED light source supplies terrific ambient light.

















Code: KLF-GENTRY-65-WZ Finish: Weathered Zinc

INCLUDED FEATURES

Downrods $1 \times 152 \text{mm}$

Mounting Options Standard, Angled

Light Type 1 × 14W LED, Integrated, Replaceable Module, Dimmable, 3000K, 80 CRI

Light Output 1300 lm

Light Glass Etched Cased Opal

INCLUDED CONTROLS



REMOTE CONTROL

- · 6 forward speeds, reverse & motor off
- lights on/off with fullrange dimming

FAN FEATURES

Mounting Slope/Pitch 18°

Location Rating IP20 (Humid)

Hanging Weight 15kg

Body Material Steel

Warranty Limited Lifetime

MOTOR FEATURES

 $\textbf{Motor Size/Type} \; \text{DC-165NL}, \; \text{DC}$

Amps 0.22 on High

RPM (High/Low) 124/58

BLADE SPECS

Blades (9) included

Pitch	14°
Material	Wood Veneer

Blade Finish

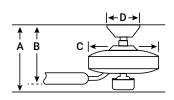


Weathered White Walnut (side 1)



Dark Walnut (side 2)

Min. Fixture Drop (from ceiling)	A: 42cm
Min. Blade Drop (from ceiling)	B: 36cm
Housing (width)	C: 18cm
Ceiling Canopy (width)	D: 15cm



AIR PERFORMANCE				
AIRFLOW Cubic ft. per minute on high	7648			
POWER USAGE Watts on High (excludes lights)	28.2			
AIRFLOW EFFICIENCY Cubic ft. per minute per Watt	237			

















Code: KLF-IMARI-65-SBK

Finish: Satin Black

INCLUDED FEATURES

Downrods 1 x 152mm

Mounting Options Standard, Angled

Light Type 1 × 16W LED, Integrated, Replaceable Module, Dimmable, 3000K, 80 CRI

Light Output 1500 lm

Light Glass White Polycarbonate

INCLUDED CONTROLS



REMOTE CONTROL

- · 6 forward speeds, reverse & motor off
- lights on/off with fullrange dimming

FAN FEATURES

Mounting Slope/Pitch 30° Location Rating IP20 (Humid)

Hanging Weight 12kg

Body Material Steel

Warranty Limited Lifetime

MOTOR FEATURES

Motor Size/Type DC-188, DC

Amps 0.22 on High

RPM (High/Low) 131/54

BLADE SPECS

Blades (3) included

Pitch	14°
Material	ABS

Blade Finish

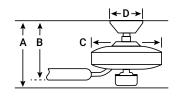


Weathered White Walnut (side 1)



Weathered White Walnut (side 2)

Min. Fixture Drop (from ceiling)	A: 37cm
Min. Blade Drop (from ceiling)	B: 30cm
Housing (width)	C: 25cm
Ceiling Canopy (width)	D: 16cm



AIR PERFORMANCE	
AIRFLOW Cubic ft. per minute on high	9478
POWER USAGE Watts on High (excludes lights)	27.6
AIRFLOW EFFICIENCY Cubic ft. per minute per Watt	282



FERRON 60" / 152cm bladespan

As sleek and aerodynamic as a high-tech propeller, Ferron employs pure physics to create robust amounts of air. The streamlined motor housing and contoured blades work together to fill a room with style and comfort.















Code: KLF-FERRON-60-BB Finish: Oil Brushed Bronze

KICHLER.

INCLUDED FEATURES

Downrods $1 \times 152 \text{mm}$

Mounting Options Standard, Angled

FAN FEATURES

Mounting Slope/Pitch 30° Location Rating IP20 (Dry)

Hanging Weight 7.6kg

Warranty Limited Lifetime

BLADE SPECS

Blades (2) included

14° Pitch Polycarbonate Material

INCLUDED CONTROLS



REMOTE CONTROL

· 6 forward speeds, reverse & motor off

MOTOR FEATURES

Body Material Steel

Motor Size/Type 125, DC

Amps 0.23 on High

RPM (High/Low) 106/48

Blade Finish

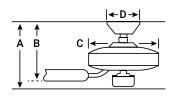






Oil Brushed Bronze (side 2)

Min. Fixture Drop (from ceiling)	A: 41cm
Min. Blade Drop (from ceiling)	B: 39cm
Housing (width)	C: 18cm
Ceiling Canopy (width)	D: 15cm



AIR PERFORMANCE	
AIRFLOW Cubic ft. per minute on high	5468
POWER USAGE Watts on High (excludes lights)	32.4
AIRFLOW EFFICIENCY Cubic ft. per minute per Watt	167











Code: KLF-FERRON-60-PN

Finish: Polished Nickel

INCLUDED FEATURES

Downrods $1 \times 152 \text{mm}$

Mounting Options Standard, Angled

FAN FEATURES

Mounting Slope/Pitch 30°

Location Rating IP20 (Dry)

Hanging Weight 7.6kg

Body Material Steel

Warranty Limited Lifetime

BLADE SPECS

Blades (2) included

14° Pitch Material Polycarbonate

INCLUDED CONTROLS



REMOTE CONTROL

· 6 forward speeds, reverse & motor off

MOTOR FEATURES

Motor Size/Type 125, DC

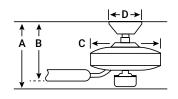
Amps 0.23 on High

RPM (High/Low) 106/48

Blade Finish



Min. Fixture Drop (from ceiling)	A: 41cm
Min. Blade Drop (from ceiling)	B: 39cm
Housing (width)	C: 18cm
Ceiling Canopy (width)	D: 15cm



AIR PERFORMANCE	
AIRFLOW	5468
Cubic ft. per minute on high	3400
POWER USAGE	32.4
Watts on High (excludes lights)	32.4
AIRFLOW	
EFFICIENCY	167
Cubic ft. per minute per Watt	















Code: KLF-VOYA-60-BS Finish: Brushed Stainless Steel

INCLUDED FEATURES

Downrods $1 \times 152 \text{mm}$

Mounting Options Standard, Angled

Light Type 1 × 14W LED, Integrated, Replaceable Module, Dimmable, 3000K, 80 CRI

Light Output 1300 lm

Light Glass Etched Cased Opal

INCLUDED CONTROLS



REMOTE CONTROL

- · 6 forward speeds, reverse & motor off
- lights on/off with fullrange dimming

FAN FEATURES

Mounting Slope/Pitch 30° Location Rating IP20 (Dry) Hanging Weight 10.6kg **Body Material** Polycarbonate

Warranty Limited Lifetime

MOTOR FEATURES

Motor Size/Type 188mm x 10mm, DC

Amps 0.22 on High

RPM (High/Low) 129/49

BLADE SPECS

Blades (3) included

Pitch	20°
Material	Polycarbonate

Blade Finish

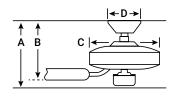


Clear Champagne (side 1)



Clear Champagne (side 2)

Min. Fixture Drop (from ceiling)	A: 38cm
Min. Blade Drop (from ceiling)	B: 30cm
Housing (width)	C: 32cm
Ceiling Canopy (width)	D: 18cm



AIR PERFORMANCE	
AIRFLOW	7270
Cubic ft. per minute on high	1210
POWER USAGE	28
Watts on High (excludes lights)	20
AIRFLOW	
EFFICIENCY 220	
Cubic ft. per minute per Watt	



ZEUS 60" / 152cm bladespan

Contrasting polished and matte finishes combine for a powerful visual effect that adds a wow-factor to any large space. The sleek look features blades that are held in place in tandem. Known as "blade irons," this functional – yet unique – metal construction gives the fan a style that works beautifully in contemporary spaces.

















Code: KLF-ZEUS-60-BN Finish: Brushed Nickel

KICHLER.

INCLUDED FEATURES

Downrods 1×114 mm

Mounting Options Standard, Angled

Light Type $1 \times 10W$ LED, Integrated, Replaceable Module, Dimmable, 3000K, 80 CRI

Light Output 1116 lm

Light Glass White Polycarbonate Lens

FAN FEATURES

Mounting Slope/Pitch 30° Location Rating IP20 (Dry) Hanging Weight 11.29kg **Body Material** Steel Warranty Limited Lifetime

MOTOR FEATURES

Motor Size/Type 188mm x 25mm, AC

Amps 0.406 on High

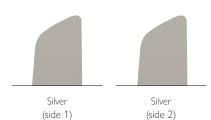
RPM (High/Low) 171/68

BLADE SPECS

Blades (3) included

Pitch	14°
Material	Wood

Blade Finish



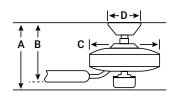
INCLUDED CONTROLS



REMOTE CONTROL

- 3 forward speeds, reverse & motor off
- lights on/off with fullrange dimming

Min. Fixture Drop (from ceiling)	A: 46cm
Min. Blade Drop (from ceiling)	B: 29cm
Housing (width)	C: 22cm
Ceiling Canopy (width)	D: 15cm



AIR PERFORMANCE	
AIRFLOW	6200
Cubic ft. per minute on high	6200
POWER USAGE	84.3
Watts on High (excludes lights)	04.3
AIRFLOW	
EFFICIENCY	74
Cubic ft. per minute per Watt	













Code: KLF-ZEUS-60-WHT

Finish: White

INCLUDED FEATURES

Downrods 1×114 mm

Mounting Options Standard, Angled

Light Type $1 \times 10W$ LED, Integrated, Replaceable Module, Dimmable, 3000K, 80 CRI

Light Output 1116 lm

Light Glass White Polycarbonate Lens

INCLUDED CONTROLS



REMOTE CONTROL

- 3 forward speeds, reverse & motor off
- lights on/off with fullrange dimming

FAN FEATURES

Mounting Slope/Pitch 30° Location Rating IP20 (Dry) Hanging Weight 11.29kg **Body Material** Steel Warranty Limited Lifetime

MOTOR FEATURES

Motor Size/Type $188mm \times 25mm$, AC

Amps 0.406 on High **RPM (High/Low)** 171/68

BLADE SPECS

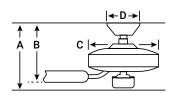
Blades (3) included

Pitch	14°
Material	Wood

Blade Finish



Min. Fixture Drop (from ceiling)	A: 46cm
Min. Blade Drop (from ceiling)	B: 29cm
Housing (width)	C: 22cm
Ceiling Canopy (width)	D: 15cm



AIR PERFORMANCE	
AIRFLOW Cubic ft. per minute on high	6200
POWER USAGE	84.3
Watts on High (excludes lights) AIRFLOW	0 110
EFFICIENCY Cubic ft. per minute per Watt	74















Code: KLF-JADE-60-BB Finish: Oil Brushed Bronze

INCLUDED FEATURES

Downrods 1×114 mm

Mounting Options Standard, Angled

Light Type $1 \times 18W$ LED, Integrated, Replaceable Module, Dimmable, 3000K, 80 CRI

Light Output 1670 lm

Light Glass White Polycarbonate

INCLUDED CONTROLS



REMOTE CONTROL

- · 3 forward speeds, reverse & motor off
- lights on/off with fullrange dimming

FAN FEATURES

Mounting Slope/Pitch 30° Location Rating IP20 (Dry) Hanging Weight 10.5kg **Body Material** Steel Warranty Limited Lifetime

MOTOR FEATURES

Motor Size/Type 172mm × 20mm, AC

Amps 0.295 on High **RPM (High/Low)** 161/61

BLADE SPECS

Blades (3) included

Pitch	12°
Material	ABS

Blade Finish








Walnut (side 2)

Min. Fixture Drop (from ceiling)	A: 35cm
Min. Blade Drop (from ceiling)	B: 32cm
Housing (width)	C: 23cm
Ceiling Canopy (width)	D: 17cm



AIR PERFORMANCE	
AIRFLOW	5201
Cubic ft. per minute on high	3201
POWER USAGE	60
Watts on High (excludes lights)	00
AIRFLOW	
EFFICIENCY	87
Cubic ft. per minute per Watt	













Code: KLF-JADE-60-AP Finish: Antique Pewter

KICHLER.

INCLUDED FEATURES

Downrods 1×114 mm

Mounting Options Standard, Angled

Light Type $1 \times 18W$ LED, Integrated, Replaceable Module, Dimmable, 3000K, 80 CRI

Light Output 1670 lm

Light Glass White Polycarbonate

FAN FEATURES

Mounting Slope/Pitch 30° Location Rating IP20 (Dry) Hanging Weight 10.5kg **Body Material** Steel

Warranty Limited Lifetime

MOTOR FEATURES

Motor Size/Type 172mm x 20mm, AC

Amps 0.295 on High **RPM (High/Low)** 161/61

BLADE SPECS

Blades (3) included

Pitch	12°
Material	ABS

Blade Finish







Satin Black (side 2)

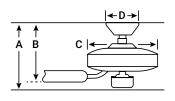
INCLUDED CONTROLS



REMOTE CONTROL

- 3 forward speeds, reverse & motor off
- lights on/off with fullrange dimming

Min. Fixture Drop (from ceiling)	A: 35cm
Min. Blade Drop (from ceiling)	B: 32cm
Housing (width)	C: 23cm
Ceiling Canopy (width)	D: 17cm



AIR PERFORMANCE	
AIRFLOW	5201
Cubic ft. per minute on high	5201
POWER USAGE	60
Watts on High (excludes lights)	60
AIRFLOW	
EFFICIENCY	87
Cubic ft. per minute per Watt	













Code: KLF-JADE-60-BN Finish: Brushed Nickel

INCLUDED FEATURES

Downrods 1×114 mm

Mounting Options Standard, Angled

Light Type $1 \times 18W$ LED, Integrated, Replaceable Module, Dimmable, 3000K, 80 CRI

Light Output 1670 lm

Light Glass White Polycarbonate

INCLUDED CONTROLS



REMOTE CONTROL

- 3 forward speeds, reverse & motor off
- lights on/off with fullrange dimming

FAN FEATURES

Mounting Slope/Pitch 30° Location Rating IP20 (Dry) Hanging Weight 10.5kg **Body Material** Steel

Warranty Limited Lifetime

MOTOR FEATURES

Motor Size/Type 172mm × 20mm, AC

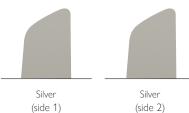
Amps 0.295 on High **RPM (High/Low)** 161/61

BLADE SPECS

Blades (3) included Pitch 12°


Material ABS

Blade Finish



(side 2)

Min. Fixture Drop (from ceiling)	A: 35cm
Min. Blade Drop (from ceiling)	B: 32cm
Housing (width)	C: 23cm
Ceiling Canopy (width)	D: 17cm



AIR PERFORMANCE	
AIRFLOW	F204
Cubic ft. per minute on high	5201
POWER USAGE	60
Watts on High (excludes lights)	60
AIRFLOW	
EFFICIENCY	87
Cubic ft. per minute per Watt	



PHREE 56" / 142cm bladespan

Sleek, stylish and solid with a triangular body and precision blades molded into one piece, creating a seamless contemporary design. The dimmable centre light provides a focal point as well as adding whole-room ambient light.



















Code: KLF-PHREE-56-BN Finish: Brushed Nickel

KICHLER.

INCLUDED FEATURES

Downrods 1×114 mm

Mounting Options Standard, Angled

Light Type $1 \times 10W$ LED, Integrated, Replaceable Module, Dimmable, 3000K, 80 CRI

Light Output 1116 lm

Light Glass Etched Cased Opal

INCLUDED CONTROLS



REMOTE CONTROL

- 3 forward speeds, reverse & motor off
- lights on/off with fullrange dimming

FAN FEATURES

Mounting Slope/Pitch 30° Location Rating IP20 (Humid) Hanging Weight 10.57kg **Body Material** ABS

Warranty Limited Lifetime

MOTOR FEATURES

Motor Size/Type 188mm × 20mm, AC

Amps 0.305 on High

RPM (High/Low) 130/54

BLADE SPECS

Blades (3) included

Pitch	22°
Material	ABS

Blade Finish

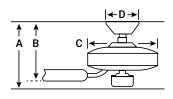






Nickel (side 2)

Min. Fixture Drop (from ceiling)	A: 41cm
Min. Blade Drop (from ceiling)	B: 39cm
Housing (width)	C: 24cm
Ceiling Canopy (width)	D: 17cm



AIR PERFORMANCE	
AIRFLOW	6350
Cubic ft. per minute on high	0330
POWER USAGE	69.9
Watts on High (excludes lights)	07.7
AIRFLOW	
EFFICIENCY	91
Cubic ft. per minute per Watt	















Code: KLF-PHREE-56-WHT

Finish: White

INCLUDED FEATURES

Downrods 1×114 mm

Mounting Options Standard, Angled

Light Type $1 \times 10W$ LED, Integrated, Replaceable Module, Dimmable, 3000K, 80 CRI

Light Output 1116 lm

Light Glass Etched Cased Opal

INCLUDED CONTROLS



REMOTE CONTROL

- 3 forward speeds, reverse & motor off
- lights on/off with fullrange dimming

FAN FEATURES

Mounting Slope/Pitch 30° Location Rating IP20 (Humid)

Hanging Weight 10.57kg **Body Material** ABS

Warranty Limited Lifetime

MOTOR FEATURES

Motor Size/Type 188mm × 20mm, AC

Amps 0.305 on High

RPM (High/Low) 130/54

BLADE SPECS

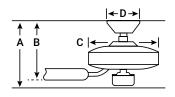
Blades (3) included

Pitch	22°
Material	ABS

Blade Finish



Min. Fixture Drop (from ceiling)	A: 41cm
Min. Blade Drop (from ceiling)	B: 39cm
Housing (width)	C: 24cm
Ceiling Canopy (width)	D: 17cm



AIR PERFORMANCE	
AIRFLOW	6350
Cubic ft. per minute on high	0330
POWER USAGE	69.9
Watts on High (excludes lights)	07.7
AIRFLOW	
EFFICIENCY	91
Cubic ft. per minute per Watt	















Code: KLF-RIED-56AVI

Finish: Anvil Iron

INCLUDED FEATURES

Downrods $1 \times 152 \text{mm}$

Mounting Options Standard, Angled

FAN FEATURES

Mounting Slope/Pitch 22°

Location Rating IP20 (Humid)

Hanging Weight 6.62kg

Body Material Steel

Warranty Limited Lifetime

BLADE SPECS

Blades (3) included

14° Pitch Material ABS

INCLUDED CONTROLS



REMOTE CONTROL

• 3 forward speeds & motor off

MOTOR FEATURES

Motor Size/Type $172mm \times 12mm$, AC

Amps 0.282 on High

RPM (High/Low) 176/78

Blade Finish




Driftwood (side 1)



Driftwood (side 2)

Min. Fixture Drop (from ceiling)	A: 36cm
Min. Blade Drop (from ceiling)	B: 34cm
Housing (width)	C: 20cm
Ceiling Canopy (width)	D: 15cm



AIR PERFORMANCE	
AIRFLOW Cubic ft. per minute on high	6057
POWER USAGE Watts on High (excludes lights)	65.3
AIRFLOW EFFICIENCY Cubic ft. per minute per Watt	93



XETY 56" / 142cm bladespan

Xety does more with less: the two innovative blades deliver air movement while the dimmable LED light brings brilliant illumination to a space. Authentic industrial hardware enhances the visual interest.















Code: KLF-XETY-56-OZ Finish: Olde Bronze

INCLUDED FEATURES

Downrods 1 × 114mm

Mounting Options Standard, Angled

Light Type $1 \times 10W$ LED, Integrated, Replaceable Module, Dimmable, 3000K, 80 CRI

Light Output 1116 lm

FAN FEATURES

Mounting Slope/Pitch 30°

Location Rating IP20 (Dry)

Hanging Weight 9.27kg

Body Material Steel

Warranty Limited Lifetime

Blades (2) included

Pitch 16°

BLADE SPECS

Material Polycarbonate

INCLUDED CONTROLS



REMOTE CONTROL

- 3 forward speeds, reverse & motor off
- lights on/off with fullrange dimming

MOTOR FEATURES

Motor Size/Type $188mm \times 20mm$, AC

Amps 0.294 on High

RPM (High/Low) 175/68

Blade Finish

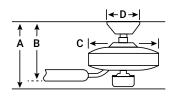






Oil Brushed Bronze (side 2)

Min. Fixture Drop (from ceiling)	A: 35cm
Min. Blade Drop (from ceiling)	B: 28cm
Housing (width)	C: 14cm
Ceiling Canopy (width)	D: 15cm



AIR PERFORMANCE	
AIRFLOW	5865
Cubic ft. per minute on high	3000
POWER USAGE	68.1
Watts on High (excludes lights)	00.1
AIRFLOW EFFICIENCY	07
	86
Cubic ft. per minute per Watt	



XETY 56" / 142cm bladespan

Xety does more with less: the two innovative blades deliver air movement while the dimmable LED light brings brilliant illumination to a space. Authentic industrial hardware enhances the visual interest.















Code: KLF-XETY-56-BN Finish: Brushed Nickel

INCLUDED FEATURES

Downrods 1×114 mm

Mounting Options Standard, Angled

Light Type $1 \times 10W$ LED, Integrated, Replaceable Module, Dimmable, 3000K, 80 CRI

Light Output 1116 lm

FAN FEATURES

Mounting Slope/Pitch 30°

Location Rating IP20 (Dry)

Hanging Weight 9.27kg

Body Material Steel

Warranty Limited Lifetime

MOTOR FEATURES

Motor Size/Type $188mm \times 20mm$, AC

Amps 0.294 on High

RPM (High/Low) 175/68

BLADE SPECS

Blades (2) included

Pitch	16°
Material	Polycarbonate

Blade Finish



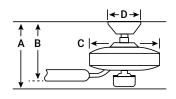
INCLUDED CONTROLS



REMOTE CONTROL

- 3 forward speeds, reverse & motor off
- lights on/off with fullrange dimming

Min. Fixture Drop (from ceiling)	A: 35cm
Min. Blade Drop (from ceiling)	B: 28cm
Housing (width)	C: 14cm
Ceiling Canopy (width)	D: 15cm



AIR PERFORMANCE	
AIRFLOW	5865
Cubic ft. per minute on high	
POWER USAGE	68.1
Watts on High (excludes lights)	00.1
AIRFLOW EFFICIENCY	86
Cubic ft. per minute per Watt	00



HATTERAS BAY 56" / 142cm bladespan

The 56 inch Hatteras Bay ceiling fan has charming industrialstyle details on its Burnished Antique Brass housing, including visible bolts and screws, as well as an era-accurate Fresnel glass shade. This throw-back design is complete with reversible blades offering an option of beautiful Poplar Burl or Elm Burl finishes.

















Code: KLF-HATTERAS-BAY-56-BAB Finish: Burnished Antique Brass

INCLUDED FEATURES

Downrods $1 \times 305 \text{mm}$

Mounting Options Standard, Angled

Light Type $1 \times 16W$ LED, Integrated, Replaceable Module, Dimmable, 3000K, 80 CRI

Light Output 1500 lm

Light Glass Fresnel Lens Gloss White Inside-Clear Outside

INCLUDED CONTROLS



REMOTE CONTROL

- 3 forward speeds, reverse & motor off
- lights on/off with fullrange dimming

FAN FEATURES

Mounting Slope/Pitch 22°

Location Rating IP20 (Humid)

Hanging Weight 15kg

Body Material Steel, Plywood, Glass

Warranty Limited Lifetime

MOTOR FEATURES

Motor Size/Type $172mm \times 20mm$, AC

Amps 0.31 on High

RPM (High/Low) 161/68

BLADE SPECS

Blades (5) included

Pitch	14°
Material	ABS

Blade Finish








Elm Burl (side 2)

Min. Fixture Drop (from ceiling)	A: 57cm
Min. Blade Drop (from ceiling)	B: 18cm
Housing (width)	C: 39cm
Ceiling Canopy (width)	D: 17cm



AIR PERFORMANCE	
AIRFLOW Cubic ft. per minute on high	7071
POWER USAGE Watts on High (excludes lights)	71.6
AIRFLOW EFFICIENCY Cubic ft. per minute per Watt	75













Code: KLF-LINK-54-PN Finish: Polished Nickel

INCLUDED FEATURES

Downrods Not Available **Mounting Options** Flush

FAN FEATURES

Location Rating IP20 (Dry) Hanging Weight 8.5kg **Body Material** Steel Warranty Limited Lifetime

BLADE SPECS

Blades (2) included 28° Pitch Material ABS

INCLUDED CONTROLS



REMOTE CONTROL

• 6 forward speeds, reverse & motor off


MOTOR FEATURES

Motor Size/Type 125, DC Amps 0.24 on High **RPM (High/Low)** 134/60

Blade Finish



Min. Fixture Drop (from ceiling)	A: 62cm
Min. Blade Drop (from ceiling)	B: 62cm
Housing (width)	C: 20cm
Ceiling Canopy (width)	D: 20cm



AIR PERFORMANCE	
AIRFLOW Cubic ft. per minute on high	6523
POWER USAGE Watts on High (excludes lights)	32.4
AIRFLOW EFFICIENCY Cubic ft. per minute per Watt	184















Code: HT-50625 Finish: Matte Nickel

INCLUDED FEATURES

Downrods $1 \times 51 \text{mm}$

Mounting Options Standard, Angled, Flush

Light Type 2 × 40W E27, Dimmable Bulbs

Recommended (Not Included)

Light Glass Painted Cased White

FAN FEATURES

 $\textbf{Mounting Slope/Pitch} \ 35^{\circ}$

Location Rating (Dry)

Hanging Weight 8.9kg

Body Material Cold Rolled Steel

Warranty Limited Lifetime Motor

INCLUDED CONTROLS



REMOTE CONTROL

- 3 forward speeds & motor off
- lights on/off with fullrange dimming

MOTOR FEATURES

Motor Size/Type $172mm \times 20mm$, AC

Amps 0.265 on High

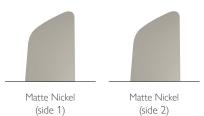
RPM (High/Low) 208/107

BLADE SPECS

Blades (3) included

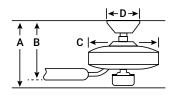
Pitch	variable°
Material	Plastic

Blade Finish



HANGING	MEVCI	IDEMENITO

Min. Fixture Drop (from ceiling)	A: 34.5cm
Min. Blade Drop (from ceiling)	B: 27.7cm
Housing (width)	C: 20.6cm
Ceiling Canopy (width)	D: 16.5cm



AIR PERFORMANCE	
AIRFLOW	6124
Cubic ft. per minute on high	0124
POWER USAGE	68
Watts on High (excludes lights)	00
AIRFLOW	
EFFICIENCY	71
Cubic ft. per minute per Watt	











Code: HT-50964 Finish: Noble Bronze



INCLUDED FEATURES

Downrods 1 × 51mm

Mounting Options Standard, Angled, Flush

Light Type 2 × 40W E27, Dimmable Bulbs Recommended (Not Included)

Light Glass Painted Cased White

FAN FEATURES

Mounting Slope/Pitch 35°

Location Rating (Dry)

Hanging Weight 8.9kg

Body Material Cold Rolled Steel

Warranty Limited Lifetime Motor

BLADE SPECS

Blades (3) included

Pitch	variable°
Material	Plastic

INCLUDED CONTROLS



REMOTE CONTROL

- 3 forward speeds & motor off
- lights on/off with fullrange dimming

MOTOR FEATURES

Motor Size/Type 172mm x 20mm, AC

Amps 0.265 on High

RPM (High/Low) 208/107

Blade Finish

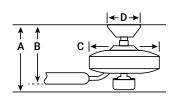






Light Grey Oak (side 2)

Min. Fixture Drop (from ceiling)	A: 34.5cm
Min. Blade Drop (from ceiling)	B: 27.7cm
Housing (width)	C: 20.6cm
Ceiling Canopy (width)	D: 16.5cm



AIR PERFORMANCE	
AIRFLOW	6124
Cubic ft. per minute on high	0124
POWER USAGE	68
Watts on High (excludes lights)	00
AIRFLOW	
EFFICIENCY	71
Cubic ft. per minute per Watt	













Code: HT-50626 Finish: Fresh White

INCLUDED FEATURES

Downrods 1 x 51mm

Mounting Options Standard, Angled, Flush

Light Type 2 × 40W E27, Dimmable Bulbs Recommended (Not Included)

Light Glass Painted Cased White

FAN FEATURES

 $\textbf{Mounting Slope/Pitch } 35^{\circ}$

 $\textbf{Location Rating} \ (\text{Dry})$

Hanging Weight 8.9kg

Body Material Cold Rolled Steel

Warranty Limited Lifetime Motor

INCLUDED CONTROLS



REMOTE CONTROL

- 3 forward speeds & motor off
- lights on/off with fullrange dimming

MOTOR FEATURES

Motor Size/Type $172mm \times 20mm$, AC

Amps 0.265 on High

RPM (High/Low) 208/107

BLADE SPECS

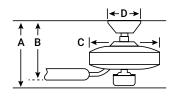
Blades (3) included

Pitch	variable°
Material	Plastic

Blade Finish



Min. Fixture Drop (from ceiling)	A: 34.5cm
Min. Blade Drop (from ceiling)	B: 27.7cm
Housing (width)	C: 20.6cm
Ceiling Canopy (width)	D: 16.5cm



AIR PERFORMANCE	
AIRFLOW Cubic ft. per minute on high	6124
POWER USAGE Watts on High (excludes lights)	68
AIRFLOW EFFICIENCY Cubic ft. per minute per Watt	71



SONIC

52" / 132cm bladespan

The smooth globe body and 132cm blades of the Sonic fan make it a perfect fit in your large rooms with a unique home decor style. This Hunter® ceiling fan is available in a simple and sophisticated Brushed Nickel or White finish.















Code: HT-50666 Finish: White



INCLUDED FEATURES

Downrods 1 × 102mm

Mounting Options Standard, Angled

Light Type 2 × 20W E27, Dimmable Bulbs Recommended (Not Included)

Light Glass Painted Cased White

FAN FEATURES

 $\textbf{Mounting Slope/Pitch} \ 35^{\circ}$ Location Rating (Dry)

Hanging Weight 9.4kg

Body Material Cold Rolled Steel Warranty Limited Lifetime Motor

MOTOR FEATURES

Motor Size/Type $172mm \times 20mm$, AC **RPM (High)** 210

BLADE SPECS

Blades (4) included

Pitch	12°
Material	Composite

Blade Finish



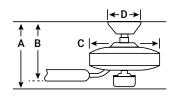
INCLUDED CONTROLS



REMOTE CONTROL

- 3 forward speeds & motor off
- lights on/off with fullrange dimming

Min. Fixture Drop (from ceiling)	A: 37cm
Min. Blade Drop (from ceiling)	B: 25.9cm
Housing (width)	C: 27.1cm
Ceiling Canopy (width)	D: 16.5cm



AIR PERFORMANCE	
AIRFLOW Cubic ft. per minute on high	5709
POWER USAGE Watts on High (excludes lights)	61
AIRFLOW EFFICIENCY Cubic ft. per minute per Watt	94













Code: HT-50665 Finish: Brushed Nickel

INCLUDED FEATURES

Downrods $1 \times 102 \text{mm}$

Mounting Options Standard, Angled

Light Type 2 × 20W E27, Dimmable Bulbs

Recommended (Not Included)

Light Glass Painted Cased White

FAN FEATURES

 $\textbf{Mounting Slope/Pitch} \ 35^{\circ}$

Warranty Limited Lifetime Motor

INCLUDED CONTROLS



REMOTE CONTROL

- 3 forward speeds & motor off
- lights on/off with fullrange dimming

 $\textbf{Location Rating} \ \, (\text{Dry})$

Hanging Weight 9.4kg

Body Material Cold Rolled Steel

MOTOR FEATURES

Motor Size/Type $172mm \times 20mm$, AC

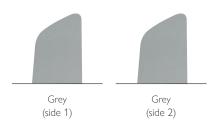
RPM (High) 210

BLADE SPECS

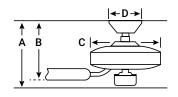
Blades (4) included

Pitch	12°
Material	Composite

Blade Finish



Min. Fixture Drop (from ceiling)	A: 37cm
Min. Blade Drop (from ceiling)	B: 25.9cm
Housing (width)	C: 27.1cm
Ceiling Canopy (width)	D: 16.5cm



AIR PERFORMANCE	
AIRFLOW	5709
Cubic ft. per minute on high	3/07
POWER USAGE	61
Watts on High (excludes lights)	01
AIRFLOW	0.4
EFFICIENCY	94
Cubic ft. per minute per Watt	



MONARCH II 52" / 132cm bladespan

Featuring clean lines, textured accents, and a beautiful Burnished Antique Pewter finish, this 52 inch Monarch™ II ceiling fan will effortlessly complement the existing décor in your home.













Code: KLF-MONARCH2-52-BAP Finish: Burnished Antique Pewter

INCLUDED FEATURES

Downrods 1 × 102mm

Mounting Options Standard, Angled

FAN FEATURES

Mounting Slope/Pitch 18°

Location Rating IP20 (Dry)

Hanging Weight 9.4kg

Body Material Steel

Warranty Limited Lifetime

BLADE SPECS

Blades (5) included

Pitch	14°
Material	Wood

INCLUDED CONTROLS



REMOTE CONTROL

• 3 forward speeds, reverse & motor off

MOTOR FEATURES

Motor Size/Type $172mm \times 17mm$, AC

Amps 0.29 on High

RPM (High/Low) 157/68

Blade Finish




Dark Cherry (side 1)



Weathered White Walnut (side 2)

Min. Fixture Drop (from ceiling)	A: 34cm
Min. Blade Drop (from ceiling)	B: 32cm
Housing (width)	C: 35cm
Ceiling Canopy (width)	D: 17cm



AIR PERFORMANCE	
AIRFLOW Cubic ft. per minute on high	5120
POWER USAGE Watts on High (excludes lights)	66.3
AIRFLOW EFFICIENCY Cubic ft. per minute per Watt	67



RIDLEY II 52" / 132cm bladespan

The 52 inch Ridley II ceiling fan combines Natural Brass and Solid Cherry Wood blades with a minimalist styling that will impact any space in your home. The Integrated LED light at its core is a convenient and energy efficient way to illuminate your space.















Code: KLF-RIDLEY2-52-NB

Finish: Natural Brass

INCLUDED FEATURES

Downrods 1×114 mm

Mounting Options Standard, Angled

Light Type $1 \times 14W$ LED, Integrated, Replaceable Module, Dimmable, 3000K, 80 CRI

Light Output 1300 lm

Light Glass Etched Cased Opal

INCLUDED CONTROLS



REMOTE CONTROL

- 3 forward speeds, reverse & motor off
- lights on/off with fullrange dimming

FAN FEATURES

Mounting Slope/Pitch 30° Location Rating IP20 (Dry) Hanging Weight 7.8kg **Body Material** Steel

Warranty Limited Lifetime

MOTOR FEATURES

Motor Size/Type 153mm x 18mm, AC

Amps 0.25 on High

RPM (High/Low) 137/69

BLADE SPECS

Blades (3) included

Pitch	14°
Material	Solid Wood

Blade Finish








Cherry (side 2)

Min. Fixture Drop (from ceiling)	A: 41cm
Min. Blade Drop (from ceiling)	B: 34cm
Housing (width)	C: 17cm
Ceiling Canopy (width)	D: 15cm



AIR PERFORMANCE	
AIRFLOW	
Cubic ft. per minute on high	5124
POWER USAGE	
Watts on High (excludes lights)	57.2
AIRFLOW	
EFFICIENCY	87
Cubic ft. per minute per Watt	















Code: KLF-COLERNE-52-BN

Finish: Brushed Nickel

INCLUDED FEATURES

Downrods 1×152 mm

Mounting Options Standard, Angled

Light Type $1 \times 10W$ LED, Integrated, Replaceable Module, Dimmable, 3000K, 80 CRI

Light Output 1116 lm

Light Glass Etched Cased Opal

INCLUDED CONTROLS



REMOTE CONTROL

- · 3 forward speeds, reverse & motor off
- lights on/off with fullrange dimming

FAN FEATURES

Mounting Slope/Pitch 30° Location Rating IP20 (Dry) Hanging Weight 10.3kg **Body Material** Steel Warranty Limited Lifetime

MOTOR FEATURES

Motor Size/Type 172mm x 15mm, AC

Amps 0.256 on High **RPM (High/Low)** 175/78

BLADE SPECS

Blades (5) included

Pitch	12°
Material	Wood

Blade Finish




Weathered White Walnut (side 1)



Weathered White Walnut (side 2)

Min. Fixture Drop (from ceiling)	A: 43cm
Min. Blade Drop (from ceiling)	B: 32cm
Housing (width)	C: 24cm
Ceiling Canopy (width)	D: 18cm



AIR PERFORMANCE	
AIRFLOW	5190
Cubic ft. per minute on high	3170
POWER USAGE	59.2
Watts on High (excludes lights)	39.2
AIRFLOW	
EFFICIENCY	88
Cubic ft. per minute per Watt	















Code: HT-50566 Finish: Brushed Nickel

INCLUDED FEATURES

Downrods 1 × 76mm

Mounting Options Standard, Angled

Light kit Adaptable (see page 165)

INCLUDED CONTROLS

FAN FEATURES

 $\textbf{Mounting Slope/Pitch } 35^{\circ}$

Location Rating (Dry)

Hanging Weight 7.3kg

Body Material Cold Rolled Steel

Warranty Limited Lifetime Motor

PULL CHAIN

• 3 forward speeds & motor off

MOTOR FEATURES

Motor Size/Type $172mm \times 12mm$, AC

Amps 0.275 on High

RPM (High/Low) 159/74

BLADE SPECS

Blades (5) included

Pitch	13°
Material	Composite

Blade Finish

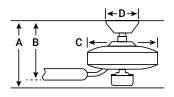


Brazilian Cherry (side 1)



Maple (side 2)

Min. Fixture Drop (from ceiling)	A: 31.3cm
Min. Blade Drop (from ceiling)	B: 27.9cm
Housing (width)	C: 27.7cm
Ceiling Canopy (width)	D: 16.5cm



AIR PERFORMANCE	
AIRFLOW Cubic ft. per minute on high	4844
POWER USAGE Watts on High (excludes lights)	65
AIRFLOW EFFICIENCY Cubic ft. per minute per Watt	74











Code: HT-50565 Finish: Snow White



INCLUDED FEATURES

Downrods 1 × 76mm

Mounting Options Standard, Angled

Light kit Adaptable (see page 165)

INCLUDED CONTROLS

PULL CHAIN

motor off

3 forward speeds &

FAN FEATURES

 $\textbf{Mounting Slope/Pitch} \ 35^{\circ}$

Location Rating (Dry)

Hanging Weight 7.3kg

Body Material Cold Rolled Steel Warranty Limited Lifetime Motor

MOTOR FEATURES

Motor Size/Type $172mm \times 12mm$, AC

Amps 0.275 on High

RPM (High/Low) 159/74

BLADE SPECS

Blades (5) included

13° Pitch

Material Composite


Blade Finish





Snow White (side 2)

Min. Fixture Drop (from ceiling)	A: 31.3cm
Min. Blade Drop (from ceiling)	B: 27.9cm
Housing (width)	C: 27.7cm
Ceiling Canopy (width)	D: 16.5cm



AIR PERFORMANCE	
AIRFLOW Cubic ft. per minute on high	4844
POWER USAGE Watts on High (excludes lights)	65
AIRFLOW EFFICIENCY Cubic ft. per minute per Watt	74













Code: HT-50567 Finish: New Bronze

INCLUDED FEATURES

Downrods 1 × 76mm

Mounting Options Standard, Angled

Light kit Adaptable (see page 165)

FAN FEATURES

 $\textbf{Mounting Slope/Pitch} \ 35^{\circ}$

Location Rating (Dry)

Hanging Weight 7.3kg

Body Material Cold Rolled Steel

Warranty Limited Lifetime Motor

INCLUDED CONTROLS



PULL CHAIN

3 forward speeds & motor off

MOTOR FEATURES

Motor Size/Type $172mm \times 12mm$, AC

Amps 0.275 on High

RPM (High/Low) 159/74

BLADE SPECS

Blades (5) included

Pitch	13°
Material	Composite

Blade Finish








Yellow Walnut (side 2)

Min. Fixture Drop (from ceiling)	A: 31.3cm
Min. Blade Drop (from ceiling)	B: 27.9cm
Housing (width)	C: 27.7cm
Ceiling Canopy (width)	D: 16.5cm



AIR PERFORMANCE	
AIRFLOW Cubic ft. per minute on high	
POWER USAGE Watts on High (excludes lights)	65
AIRFLOW EFFICIENCY Cubic ft. per minute per Watt	74



SAVOY 52" / 132cm bladespan

The casual traditional Savoy ceiling fan is well suited for larger rooms. It is available in four different finishes to suit a wide variety of interior spaces. The Savoy features Hunter's Three-position Mounting System, Installer's Choice®, which allows for it to be installed as either flush, standard or at an angle for sloped ceilings.















Code: HT-24520 Finish: Antique Brass

INCLUDED FEATURES

Downrods 1 × 76mm

Mounting Options Standard, Angled, Flush

Light kit Adaptable (see page 165)

FAN FEATURES

 $\textbf{Mounting Slope/Pitch} \ 35^{\circ}$

Location Rating (Dry)

Hanging Weight 7.5kg

Body Material Cold Rolled Steel

Warranty Limited Lifetime Motor

BLADE SPECS

Blades (5) included

12° Pitch Material Plywood

INCLUDED CONTROLS



PULL CHAIN

3 forward speeds & motor off

MOTOR FEATURES

Motor Size/Type $172mm \times 15mm$, AC

Amps 0.268 on High

RPM (High/Low) 183/93

Blade Finish




Rosewood (side 1)



Medium Oak (side 2)

Min. Fixture Drop (from ceiling)	A: 36.5cm
Min. Blade Drop (from ceiling)	B: 32cm
Housing (width)	C: 30.1cm
Ceiling Canopy (width)	D: 15.8cm



AIR PERFORMANCE	
AIRFLOW Cubic ft. per minute on high	5089
POWER USAGE Watts on High (excludes lights)	64
AIRFLOW EFFICIENCY Cubic ft. per minute per Watt	80









Code: HT-24521 Finish: Brushed Nickel



INCLUDED FEATURES

Downrods 1 × 76mm

Mounting Options Standard, Angled, Flush

Light kit Adaptable (see page 165)

FAN FEATURES

 $\textbf{Mounting Slope/Pitch} \ 35^{\circ}$

Location Rating (Dry)

Hanging Weight 7.5kg

Body Material Cold Rolled Steel

Warranty Limited Lifetime Motor

BLADE SPECS

Blades (5) included

12° Pitch

Plywood Material

INCLUDED CONTROLS



PULL CHAIN

• 3 forward speeds & motor off

MOTOR FEATURES

Motor Size/Type $172mm \times 15mm$, AC

Amps 0.268 on High

RPM (High/Low) 183/93

Blade Finish

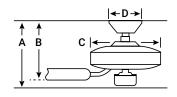






Cherry Walnut (side 2)

Min. Fixture Drop (from ceiling)	A: 36.5cm
Min. Blade Drop (from ceiling)	B: 32cm
Housing (width)	C: 30.1cm
Ceiling Canopy (width)	D: 15.8cm



AIR PERFORMANCE		
AIRFLOW Cubic ft. per minute on high	5089	
POWER USAGE Watts on High (excludes lights)	64	
AIRFLOW EFFICIENCY Cubic ft. per minute per Watt	80	













Code: HT-24526

Finish: White

INCLUDED FEATURES

Downrods 1 × 76mm

Mounting Options Standard, Angled, Flush

Light kit Adaptable (see page 165)

FAN FEATURES

 $\textbf{Mounting Slope/Pitch} \ 35^{\circ}$

Location Rating (Dry)

Hanging Weight 7.5kg

Body Material Cold Rolled Steel

Warranty Limited Lifetime Motor

BLADE SPECS

Blades (5) included

12° Pitch Material Plywood

INCLUDED CONTROLS



PULL CHAIN

3 forward speeds & motor off

MOTOR FEATURES

Motor Size/Type $172mm \times 15mm$, AC

Amps 0.268 on High

RPM (High/Low) 183/93


Blade Finish





(side 2)

Min. Fixture Drop (from ceiling)	A: 36.5cm
Min. Blade Drop (from ceiling)	B: 32cm
Housing (width)	C: 30.1cm
Ceiling Canopy (width)	D: 15.8cm



AIR PERFORMANCE		
AIRFLOW	5089	
Cubic ft. per minute on high	3007	
POWER USAGE	64	
Watts on High (excludes lights)	04	
AIRFLOW		
EFFICIENCY	80	
Cubic ft. per minute per Watt		



SAVOY 52" / 132cm bladespan

The casual traditional Savoy ceiling fan is well suited for larger rooms. It is available in four different finishes to suit a wide variety of interior spaces. The Savoy features Hunter's Three-position $% \left(1\right) =\left(1\right) \left(1$ Mounting System, Installer's Choice®, which allows for it to be installed as either flush, standard or at an angle for sloped ceilings.















Code: HT-24525 Finish: Amber Bronze

INCLUDED FEATURES

Downrods 1 × 76mm

Mounting Options Standard, Angled, Flush

Light kit Adaptable (see page 165)

FAN FEATURES

 $\textbf{Mounting Slope/Pitch} \ 35^{\circ}$

Location Rating (Dry)

Hanging Weight 7.5kg

Body Material Cold Rolled Steel

Warranty Limited Lifetime Motor

BLADE SPECS

Blades (5) included

12° Pitch Material Plywood

INCLUDED CONTROLS



PULL CHAIN

3 forward speeds & motor off

MOTOR FEATURES

Motor Size/Type $172mm \times 15mm$, AC

Amps 0.268 on High

RPM (High/Low) 183/93




Distressed Cherry (side 1)



Mahogany (side 2)

Min. Fixture Drop (from ceiling)	A: 36.5cm
Min. Blade Drop (from ceiling)	B: 32cm
Housing (width)	C: 30.1cm
Ceiling Canopy (width)	D: 15.8cm



AIR PERFORMANCE	
AIRFLOW Cubic ft. per minute on high	5089
POWER USAGE Watts on High (excludes lights)	64
AIRFLOW EFFICIENCY Cubic ft. per minute per Watt	80













Hunter

Code: HT-24547 Finish: White

INCLUDED FEATURES

Downrods 1 × 76mm

Mounting Options Standard, Angled, Flush

Light kit Adaptable (see page 165)

FAN FEATURES

 $\textbf{Mounting Slope/Pitch} \ 35^{\circ}$

Location Rating (Dry)

Hanging Weight 7.1kg

Body Material Cold Rolled Steel

Warranty Limited Lifetime Motor

INCLUDED CONTROLS



WALL CONTROL

- 3 forward speeds & motor off
- · includes 2 plates, square and rectangle

MOTOR FEATURES

Motor Size/Type $172mm \times 15mm$, AC

Amps 0.274 on High

RPM (High/Low) 157/79

BLADE SPECS


Blades (3) included

Pitch	15°
Material	Plywood

Blade Finish



Min. Fixture Drop (from ceiling)	A: 32.2cm
Min. Blade Drop (from ceiling)	B: 36.7cm
Housing (width)	C: 18.9cm
Ceiling Canopy (width)	D: 15.7cm



AIR PERFORMANCE		
AIRFLOW F240		
Cubic ft. per minute on high	5240	
POWER USAGE	65	
Watts on High (excludes lights)	05	
AIRFLOW		
EFFICIENCY	80	
Cubic ft. per minute per Watt		











Code: HT-24542

Finish: Brushed Chrome



INCLUDED FEATURES

Downrods 1 × 76mm

Mounting Options Standard, Angled, Flush

Light kit Adaptable (see page 165)

FAN FEATURES

 $\textbf{Mounting Slope/Pitch} \ 35^{\circ}$

Warranty Limited Lifetime Motor

INCLUDED CONTROLS



WALL CONTROL

- 3 forward speeds & motor off
- includes 2 plates, square and rectangle

Location Rating (Dry)

Hanging Weight 7.1kg

Body Material Cold Rolled Steel

MOTOR FEATURES

Motor Size/Type $172mm \times 15mm$, AC

Amps 0.274 on High

RPM (High/Low) 157/79

BLADE SPECS

Blades (3) included

Pitch	15°

Material Plywood

Blade Finish

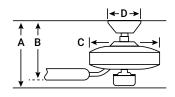






Teak (side 2)

Min. Fixture Drop (from ceiling)	A: 32.2cm
Min. Blade Drop (from ceiling)	B: 36.7cm
Housing (width)	C: 18.9cm
Ceiling Canopy (width)	D: 15.7cm



AIR PERFORMANCE	
AIRFLOW	5240
Cubic ft. per minute on high	3210
POWER USAGE	65
Watts on High (excludes lights)	03
AIRFLOW EFFICIENCY	00
	80
Cubic ft. per minute per Watt	













Code: HT-24545 Finish: Graphite

INCLUDED FEATURES

Downrods 1 × 76mm

Mounting Options Standard, Angled, Flush

Light kit Adaptable (see page 165)

FAN FEATURES

 $\textbf{Mounting Slope/Pitch} \ 35^{\circ}$

Location Rating (Dry)

Hanging Weight 7.1kg

Body Material Cold Rolled Steel

Warranty Limited Lifetime Motor

INCLUDED CONTROLS



WALL CONTROL

- 3 forward speeds & motor off
- includes 2 plates, square and rectangle

MOTOR FEATURES

Motor Size/Type $172mm \times 15mm$, AC

Amps 0.274 on High

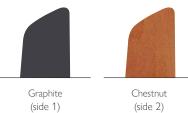
RPM (High/Low) 157/79

BLADE SPECS

Blades (3) included


Pitch	15°
Material	Plywood

Blade Finish



(side 2)

Min. Fixture Drop (from ceiling)	A: 32.2cm
Min. Blade Drop (from ceiling)	B: 36.7cm
Housing (width)	C: 18.9cm
Ceiling Canopy (width)	D: 15.7cm



AIR PERFORMANCE	
AIRFLOW	5240
Cubic ft. per minute on high	3240
POWER USAGE	65
Watts on High (excludes lights)	03
AIRFLOW	
EFFICIENCY	80
Cubic ft. per minute per Watt	



PROTOS

52" / 132cm bladespan

The Protos is perfect for any room in your home or office. This industrial-design fan comes with reversible blades so you can choose a soft wood tone for a gentle appearance or a metallic tone for a consistent, masculine look. The clean lines and exposed motor of this superior performing fan form a no-frills presence creating the perfect accent for your minimalist design style.















Code: HT-50623 Finish: Fresh White



INCLUDED FEATURES

Downrods 1×127 mm & 1×51 mm **Mounting Options** Standard, Angled, Flush

FAN FEATURES

 $\textbf{Mounting Slope/Pitch} \ 35^{\circ}$ Location Rating (Humid) Hanging Weight 7.4kg **Body Material** Cold Rolled Steel Warranty Limited Lifetime Motor

BLADE SPECS

Blades (3) included 13° Pitch Plywood Material

INCLUDED CONTROLS



WALL CONTROL

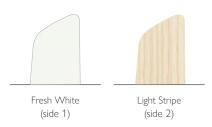
- 3 forward speeds & motor off
- includes 2 plates, square and rectangle

MOTOR FEATURES

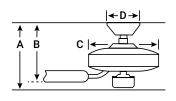
RPM (High/Low) 195/103

Motor Size/Type $172mm \times 20mm$, AC Amps 0.27 on High

Blade Finish



Min. Fixture Drop (from ceiling)	A: 33cm
Min. Blade Drop (from ceiling)	B: 27.5cm
Housing (width)	C: 15.6cm
Ceiling Canopy (width)	D: 16.5cm



AIR PERFORMANCE	
AIRFLOW	4542
Cubic ft. per minute on high	4542
POWER USAGE	61
Watts on High (excludes lights)	01
AIRFLOW	
EFFICIENCY	74
Cubic ft. per minute per Watt	













Code: HT-50624 Finish: Matt Black

INCLUDED FEATURES

Downrods 1×127 mm & 1×51 mm Mounting Options Standard, Angled, Flush

FAN FEATURES

 $\textbf{Mounting Slope/Pitch} \ 35^{\circ}$ Location Rating (Humid) Hanging Weight 7.4kg **Body Material** Cold Rolled Steel Warranty Limited Lifetime Motor

BLADE SPECS

Blades (3) included 13° Pitch Material Plywood

INCLUDED CONTROLS



WALL CONTROL

- 3 forward speeds & motor off
- includes 2 plates, square and rectangle

MOTOR FEATURES

Motor Size/Type $172mm \times 20mm$, AC Amps 0.27 on High

RPM (High/Low) 195/103

Blade Finish






Matte Black (side 1)

(side 2)

Min. Fixture Drop (from ceiling)	A: 33cm
Min. Blade Drop (from ceiling)	B: 27.5cm
Housing (width)	C: 15.6cm
Ceiling Canopy (width)	D: 16.5cm



AIR PERFORMANCE	
AIRFLOW Cubic ft. per minute on high	4542
POWER USAGE Watts on High (excludes lights)	61
AIRFLOW EFFICIENCY Cubic ft. per minute per Watt	74



LOKI 52" / 132cm bladespan

Brighten up small rooms with the Loki ceiling fan. Available in three finishes with reversible blade finishes, you can customise the look of this small ceiling fan in your guest bedrooms, home offices, nurseries, and family rooms.















Code: HT-50425 Finish: Matte Black

INCLUDED FEATURES

Downrods 1×102 mm $\& 1 \times 51$ mm

Mounting Options Standard, Angled, Flush

Light Type $2 \times 28W$ E27, Dimmable Bulbs

Recommended (Not Included)

Light Glass Painted Cased White

FAN FEATURES

 $\textbf{Mounting Slope/Pitch} \ 35^{\circ}$

 $\textbf{Location Rating} \ \, (\text{Dry})$

INCLUDED CONTROLS



REMOTE CONTROL

- 3 forward speeds & motor off
- lights on/off with fullrange dimming

Hanging Weight 10.4kg

Body Material Cold Rolled Steel

Warranty Limited Lifetime Motor

MOTOR FEATURES

Motor Size/Type $172mm \times 20mm$, AC **RPM (High)** 175

BLADE SPECS

Blades (4) included

Pitch	13°
Material	Composite

Blade Finish

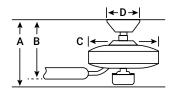






Flat Matte Black (side 2)

Min. Fixture Drop (from ceiling)	A: 42.8cm
Min. Blade Drop (from ceiling)	B: 29.3cm
Housing (width)	C: 21.1cm
Ceiling Canopy (width)	D: 16.5cm



AIR PERFORMANCE	
AIRFLOW Cubic ft. per minute on high	5290
POWER USAGE Watts on High (excludes lights)	63
AIRFLOW EFFICIENCY Cubic ft. per minute per Watt	84











Code: HT-50424 Finish: Brushed Nickel



INCLUDED FEATURES

Downrods 1 × 102mm & 1 × 51mm

Mounting Options Standard, Angled, Flush

Light Type $2 \times 28W$ E27, Dimmable Bulbs Recommended (Not Included)

Light Glass Painted Cased White

Body Material Cold Rolled Steel

Warranty Limited Lifetime Motor

INCLUDED CONTROLS



REMOTE CONTROL

- 3 forward speeds & motor off
- lights on/off with fullrange dimming

FAN FEATURES

 $\textbf{Mounting Slope/Pitch} \ 35^{\circ}$

 $\textbf{Location Rating} \ \, (\text{Dry})$

Hanging Weight 10.4kg

MOTOR FEATURES

Motor Size/Type $172mm \times 20mm$, AC **RPM (High)** 175

BLADE SPECS

Blades (4) included

Pitch	13°
Material	Composite

Blade Finish

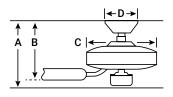






Natural Wood (side 2)

Min. Fixture Drop (from ceiling)	A: 42.8cm
Min. Blade Drop (from ceiling)	B: 29.3cm
Housing (width)	C: 21.1cm
Ceiling Canopy (width)	D: 16.5cm



AIR PERFORMANCE	
AIRFLOW	5290
Cubic ft. per minute on high	3290
POWER USAGE	63
Watts on High (excludes lights)	03
AIRFLOW	
EFFICIENCY	84
Cubic ft. per minute per Watt	













Code: HT-50423 Finish: Fresh White

INCLUDED FEATURES

Downrods 1 × 102mm & 1 × 51mm

Mounting Options Standard, Angled, Flush

Light Type 2 × 28W E27, Dimmable Bulbs

Recommended (Not Included)

Light Glass Painted Cased White

INCLUDED CONTROLS



REMOTE CONTROL

- 3 forward speeds & motor off
- lights on/off with fullrange dimming

FAN FEATURES

Mounting Slope/Pitch 35°

 $\textbf{Location Rating} \ \, (\text{Dry})$

Hanging Weight 10.4kg

Body Material Cold Rolled Steel

Warranty Limited Lifetime Motor

MOTOR FEATURES

 $\textbf{Motor Size/Type} \ 172 \text{mm} \times 20 \text{mm, AC}$ **RPM (High)** 175

BLADE SPECS

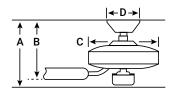
Blades (4) included

Pitch	13°
Material	Composite

Blade Finish



Min. Fixture Drop (from ceiling)	A: 42.8cm
Min. Blade Drop (from ceiling)	B: 29.3cm
Housing (width)	C: 21.1cm
Ceiling Canopy (width)	D: 16.5cm



AIR PERFORMANCE	
AIRFLOW	5290
Cubic ft. per minute on high	3270
POWER USAGE	42
Watts on High (excludes lights)	63
AIRFLOW	
EFFICIENCY 84	
Cubic ft. per minute per Watt	













Hunter

Code: HT-50638 Finish: Antique Pewter

INCLUDED FEATURES

Downrods $1 \times 102 \text{mm}$

Mounting Options Standard, Angled

FAN FEATURES

 $\textbf{Mounting Slope/Pitch} \ 35^{\circ}$

Location Rating (Humid)

Hanging Weight 7.7kg

Body Material Cold Rolled Steel

Warranty Limited Lifetime Motor

INCLUDED CONTROLS



WALL CONTROL

- 3 forward speeds & motor off
- includes 2 plates, square and rectangle

MOTOR FEATURES

Motor Size/Type $172mm \times 20mm$, AC

Amps 0.258 on High

RPM (High/Low) 161/88

BLADE SPECS

Blades (3) included

Pitch	variable°
Material	Plastic

Blade Finish

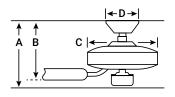


Antique Black (side 1)



Antique Black (side 2)

Min. Fixture Drop (from ceiling)	A: 33.4cm
Min. Blade Drop (from ceiling)	B: 27.9cm
Housing (width)	C: 17.4cm
Ceiling Canopy (width)	D: 15.8cm



AIR PERFORMANCE	
AIRFLOW	5180
Cubic ft. per minute on high	3100
POWER USAGE	72
Watts on High (excludes lights)	12
AIRFLOW	
EFFICIENCY 83	
Cubic ft. per minute per Watt	











Code: HT-50635 Finish: New Bronze



INCLUDED FEATURES

Downrods $1 \times 102 \text{mm}$

Mounting Options Standard, Angled

FAN FEATURES

 $\textbf{Mounting Slope/Pitch} \ 35^{\circ}$ Location Rating (Humid)

Hanging Weight 7.7kg

Body Material Cold Rolled Steel Warranty Limited Lifetime Motor

BLADE SPECS

Blades (3) included

Pitch	variable°
Material	Plastic

INCLUDED CONTROLS



WALL CONTROL

- 3 forward speeds & motor off
- includes 2 plates, square and rectangle

MOTOR FEATURES

Motor Size/Type $172mm \times 20mm$, AC

Amps 0.258 on High

RPM (High/Low) 161/88

Blade Finish

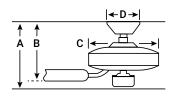






Coffee Beech (side 2)

Min. Fixture Drop (from ceiling)	A: 33.4cm
Min. Blade Drop (from ceiling)	B: 27.9cm
Housing (width)	C: 17.4cm
Ceiling Canopy (width)	D: 15.8cm



AIR PERFORMANCE	
AIRFLOW Cubic ft. per minute on high	5180
POWER USAGE Watts on High (excludes lights)	72
AIRFLOW EFFICIENCY Cubic ft. per minute per Watt	83













Code: HT-50634 Finish: Resort White

INCLUDED FEATURES

Downrods $1 \times 102 \text{mm}$

Mounting Options Standard, Angled

 $\textbf{Mounting Slope/Pitch} \ 35^{\circ}$

Location Rating (Humid)

Hanging Weight 7.7kg

Body Material Cold Rolled Steel

Warranty Limited Lifetime Motor

INCLUDED CONTROLS



WALL CONTROL

- 3 forward speeds & motor off
- includes 2 plates, square and rectangle

FAN FEATURES

MOTOR FEATURES

Motor Size/Type $172mm \times 20mm$, AC

Amps 0.258 on High

RPM (High/Low) 161/88

BLADE SPECS


Blades (3) included

Pitch	variable°
Material	Plastic

Blade Finish



Min. Fixture Drop (from ceiling)	A: 33.4cm
Min. Blade Drop (from ceiling)	B: 27.9cm
Housing (width)	C: 17.4cm
Ceiling Canopy (width)	D: 15.8cm



AIR PERFORMANCE	
AIRFLOW Cubic ft. per minute on high	5180
POWER USAGE Watts on High (excludes lights)	72
AIRFLOW EFFICIENCY Cubic ft. per minute per Watt	83



STILE

46" / 117cm bladespan

From the ceiling all the way down to the glass, the Stile maintains a consistent curve resembling a refreshing drop of water. This fan is an excellent accent to your contemporary décor. It shines enough light and moves enough air to be the ideal fit for small or standard-sized rooms.















Code: HT-50640 Finish: Matte Silver



INCLUDED FEATURES

Downrods 1×102 mm & 1×51 mm

Mounting Options Standard, Angled, Flush

Light Type 2 × 14W E27, Dimmable Bulbs Recommended (Not Included)

Light Glass Painted Cased White

INCLUDED CONTROLS

FAN FEATURES

Mounting Slope/Pitch 35°

 $\textbf{Location Rating} \ \, (\text{Dry})$

Hanging Weight 9.2kg

Body Material Cold Rolled Steel

Warranty Limited Lifetime Motor

MOTOR FEATURES

Motor Size/Type $153mm \times 20mm$, AC **RPM (High)** 196

BLADE SPECS

Blades (5) included

Pitch	13°
Material	Composite

Blade Finish







Greyed Walnut (side 2)

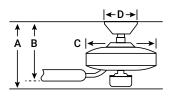
motor off

· lights on/off with fullrange dimming

REMOTE CONTROL

• 3 forward speeds &

Min. Fixture Drop (from ceiling)	A: 43.4cm
Min. Blade Drop (from ceiling)	B: 27.7cm
Housing (width)	C: 19.6cm
Ceiling Canopy (width)	D: 16.5cm



AIR PERFORMANCE	
AIRFLOW Cubic ft. per minute on high	3773
POWER USAGE Watts on High (excludes lights)	60
AIRFLOW EFFICIENCY Cubic ft. per minute per Watt	63













Code: HT-50641 Finish: Premier Bronze

INCLUDED FEATURES

Downrods 1×102 mm $\& 1 \times 51$ mm

Mounting Options Standard, Angled, Flush

Light Type $2 \times 14W$ E27, Dimmable Bulbs

Recommended (Not Included)

Light Glass Painted Cased White

FAN FEATURES

 $\textbf{Mounting Slope/Pitch} \ 35^{\circ}$

 $\textbf{Location Rating} \ \, (\text{Dry})$

Hanging Weight 9.2kg

Body Material Cold Rolled Steel

Warranty Limited Lifetime Motor

INCLUDED CONTROLS



REMOTE CONTROL

- 3 forward speeds & motor off
- · lights on/off with fullrange dimming

MOTOR FEATURES

Motor Size/Type $153mm \times 20mm$, AC **RPM (High)** 196

BLADE SPECS

Blades (5) included

Pitch	13°
Material	Composite

Blade Finish








American Walnut (side 2)

Min. Fixture Drop (from ceiling)	A: 43.4cm
Min. Blade Drop (from ceiling)	B: 27.7cm
Housing (width)	C: 19.6cm
Ceiling Canopy (width)	D: 16.5cm



AIR PERFORMANCE	
AIRFLOW	3773
Cubic ft. per minute on high	3//3
POWER USAGE	60
Watts on High (excludes lights)	00
AIRFLOW	
EFFICIENCY	63
Cubic ft. per minute per Watt	















Code: HT-50647 Finish: Fresh White

INCLUDED FEATURES

Downrods 1×102 mm $\& 1 \times 51$ mm

Mounting Options Standard, Angled, Flush

Light Type $2 \times 14W$ E27, Dimmable Bulbs

Recommended (Not Included)

Light Glass Painted Cased White

INCLUDED CONTROLS



REMOTE CONTROL

- 3 forward speeds & motor off
- lights on/off with fullrange dimming

FAN FEATURES

 $\textbf{Mounting Slope/Pitch} \ 35^{\circ}$

 $\textbf{Location Rating} \ (\text{Dry})$

Hanging Weight 10.3kg

Body Material Cold Rolled Steel

Warranty Limited Lifetime Motor

MOTOR FEATURES

Motor Size/Type $172mm \times 20mm$, AC

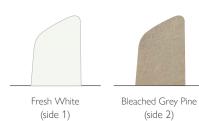
RPM (High) 197

BLADE SPECS

Blades (5) included

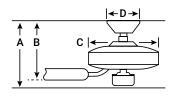
Pitch	13°
Matarial	Composite

Blade Finish



HANGING MEASUREMENTS

Min. Fixture Drop (from ceiling)	A: 39.8cm
Min. Blade Drop (from ceiling)	B: 28cm
Housing (width)	C: 19.8cm
Ceiling Canopy (width)	D: 16.5cm



AIR PERFORMANCE	
AIRFLOW Cubic ft. per minute on high	4132
POWER USAGE Watts on High (excludes lights)	62
AIRFLOW EFFICIENCY Cubic ft. per minute per Watt	66















Code: HT-50646 Finish: Brushed Nickel

INCLUDED FEATURES

Downrods 1×102 mm $\& 1 \times 51$ mm

Mounting Options Standard, Angled, Flush

Light Type $2 \times 14W$ E27, Dimmable Bulbs

Recommended (Not Included)

Light Glass Painted Cased White

INCLUDED CONTROLS



REMOTE CONTROL

- 3 forward speeds & motor off
- lights on/off with fullrange dimming

FAN FEATURES

 $\textbf{Mounting Slope/Pitch} \ 35^{\circ}$

 $\textbf{Location Rating} \ (\text{Dry})$

Hanging Weight 10.3kg

Body Material Cold Rolled Steel

Warranty Limited Lifetime Motor

MOTOR FEATURES

Motor Size/Type $172mm \times 20mm$, AC

RPM (High) 197

BLADE SPECS

Blades (5) included

Pitch	13°
Material	Composite

Blade Finish






Light Grey Oak (side 1)

Grey Walnut (side 2)

Min. Fixture Drop (from ceiling)	A: 39.8cm
Min. Blade Drop (from ceiling)	B: 28cm
Housing (width)	C: 19.8cm
Ceiling Canopy (width)	D: 16.5cm



AID DEDECORMANICE	
AIR PERFORMANCE	
AIRFLOW	4132
Cubic ft. per minute on high	7132
POWER USAGE	42
Watts on High (excludes lights)	62
AIRFLOW	
EFFICIENCY	66
Cubic ft. per minute per Watt	



LOW PROFILE III

44" / 112cm or 52" / 132cm bladespan

The Hunter Low Profile® III traditional ceiling fan is designed with housing specially crafted to fit flush to the ceiling making it ideal for use in your small rooms with low ceilings. This low-profile ceiling fan is powered by a three-speed WhisperWind® motor to deliver ultra-powerful and whisper-quiet performance making it the perfect complement for your casual living rooms and bedrooms.



















Code: HT-24377

Finish: White

INCLUDED FEATURES

Downrods Not Available **Mounting Options** Flush

Light kit Adaptable (see page 165)

FAN FEATURES

Location Rating (Dry) Hanging Weight 8kg

Body Material Cold Rolled Steel Warranty Limited Lifetime Motor

BLADE SPECS

Blades (2×5) both sizes included

Pitch	12°
Material	Plywood

INCLUDED CONTROLS



PULL CHAIN

3 forward speeds & motor off

MOTOR FEATURES

Motor Size/Type $172mm \times 15mm$, AC

Amps 0.269 on High **RPM (High/Low)** 182/96

Blade Finish






(side 1) (side 2)

HANGING MEASUREMENTS

Min. Fixture Drop (from ceiling)	A: 24.6cm
Min. Blade Drop (from ceiling)	B: 19.8cm
Housing (width)	C: 31.7cm
Ceiling Canopy (width)	D: 31.8cm



AIR PERFORMANCE **AIRFLOW** 4247 Cubic ft. per minute on high **POWER USAGE** 66 Watts on High (excludes lights) **AIRFLOW EFFICIENCY 65**

Cubic ft. per minute per Watt



SEVILLE II 44" / 112cm

The Seville II ceiling fan has a simplified casual style well suited for more traditionally decorated rooms. With a 112cm blade span, it will complement smaller rooms of roughly $10m^2$. It is available in three finishes; Antique Brass, New Bronze and Snow White. Each ceiling fan features reversible blades with a choice of two finishes.















Code: HT-24037 Finish: Snow White

INCLUDED FEATURES

Downrods 1 × 76mm

Mounting Options Standard, Angled, Flush

Light kit Adaptable (see page 165)

FAN FEATURES

 $\textbf{Mounting Slope/Pitch} \ 35^{\circ}$

Location Rating (Dry)

Hanging Weight 7.7kg

Body Material Cold Rolled Steel

Warranty Limited Lifetime Motor

BLADE SPECS

Blades (5) included

12° Pitch Material Plywood

INCLUDED CONTROLS



PULL CHAIN

3 forward speeds & motor off

MOTOR FEATURES

Motor Size/Type $172mm \times 15mm$, AC

Amps 0.26 on High

RPM (High/Low) 226/123

Blade Finish








(side 2)

Min. Fixture Drop (from ceiling)	A: 34.5cm
Min. Blade Drop (from ceiling)	B: 31cm
Housing (width)	C: 27.1cm
Ceiling Canopy (width)	D: 15.8cm



AIR PERFORMANCE	
AIRFLOW Cubic ft. per minute on high	4574
POWER USAGE Watts on High (excludes lights)	63
AIRFLOW EFFICIENCY Cubic ft. per minute per Watt	72











Code: HT-24034 Finish: Antique Brass



INCLUDED FEATURES

Downrods 1 × 76mm

Mounting Options Standard, Angled, Flush

Light kit Adaptable (see page 165)

FAN FEATURES

 $\textbf{Mounting Slope/Pitch} \ 35^{\circ}$

Location Rating (Dry)

Hanging Weight 7.7kg

Body Material Cold Rolled Steel

Warranty Limited Lifetime Motor

BLADE SPECS

Blades (5) included

Pitch	12°
Material	Plywood

INCLUDED CONTROLS



PULL CHAIN

• 3 forward speeds & motor off

MOTOR FEATURES

Motor Size/Type $172mm \times 15mm$, AC

Amps 0.26 on High

RPM (High/Low) 226/123

Blade Finish








Medium Oak (side 2)

Min. Fixture Drop (from ceiling)	A: 34.5cm
Min. Blade Drop (from ceiling)	B: 31cm
Housing (width)	C: 27.1cm
Ceiling Canopy (width)	D: 15.8cm



AIR PERFORMANCE	
AIRFLOW Cubic ft. per minute on high	4574
POWER USAGE Watts on High (excludes lights)	63
AIRFLOW EFFICIENCY Cubic ft. per minute per Watt	72













Code: HT-24039 Finish: New Bronze

INCLUDED FEATURES

Downrods 1 × 76mm

Mounting Options Standard, Angled, Flush

Light kit Adaptable (see page 165)

FAN FEATURES

 $\textbf{Mounting Slope/Pitch} \ 35^{\circ}$

Location Rating (Dry)

Hanging Weight 7.7kg

Body Material Cold Rolled Steel

Warranty Limited Lifetime Motor

BLADE SPECS

Blades (5) included

12° Pitch Material Plywood

INCLUDED CONTROLS



PULL CHAIN

3 forward speeds & motor off

MOTOR FEATURES

Motor Size/Type $172mm \times 15mm$, AC

Amps 0.26 on High

RPM (High/Low) 226/123

Blade Finish




Dark Cherry (side 1)



Medium Oak (side 2)

Min. Fixture Drop (from ceiling)	A: 34.5cm
Min. Blade Drop (from ceiling)	B: 31cm
Housing (width)	C: 27.1cm
Ceiling Canopy (width)	D: 15.8cm



AIR PERFORMANCE	
AIRFLOW Cubic ft. per minute on high	
POWER USAGE Watts on High (excludes lights)	63
AIRFLOW EFFICIENCY Cubic ft. per minute per Watt	72



DANTE 44" / 112cm bladespan

A contemporary fan with mass appeal, the Dante will fit flawlessly in your home's modern interior design. The beautiful, clean finish options work together with the high contrast of angles throughout the design to create a look that will keep your space looking current and inspired. The 112cm blade span is ideal for small rooms.















Code: HT-50628 Finish: Brushed Nickel



INCLUDED FEATURES

Downrods 1 × 64mm

Mounting Options Standard, Angled, Flush

Light Type $2 \times 14W$ E27, Dimmable Bulbs Recommended (Not Included)

REMOTE CONTROL

• 3 forward speeds &

• lights on/off with full-

range dimming

motor off

Light Glass Painted Cased White

INCLUDED CONTROLS

FAN FEATURES

 $\textbf{Mounting Slope/Pitch} \ 35^{\circ}$

 $\textbf{Location Rating} \ \, (\text{Dry})$

Hanging Weight 9.4kg

Body Material Cold Rolled Steel

Warranty Limited Lifetime Motor

MOTOR FEATURES

Motor Size/Type $172mm \times 20mm$, AC

Amps 0.253 on High

RPM (High/Low) 253/134

BLADE SPECS

Blades (4) included

Pitch	13°
Material	MDF

Blade Finish

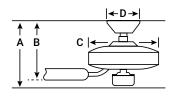


Black Oak (side 1)



Chocolate Oak Grain (side 2)

Min. Fixture Drop (from ceiling)	A: 34.3cm
Min. Blade Drop (from ceiling)	B: 23.3cm
Housing (width)	C: 25.6cm
Ceiling Canopy (width)	D: 16.5cm



AIR PERFORMANCE	
AIRFLOW	4594
Cubic ft. per minute on high	4374
POWER USAGE	60
Watts on High (excludes lights)	60
AIRFLOW	
EFFICIENCY	77
Cubic ft. per minute per Watt	













Code: HT-50629 Finish: Fresh White

INCLUDED FEATURES

Downrods $1 \times 64 mm$

Mounting Options Standard, Angled, Flush

Light Type $2 \times 14W$ E27, Dimmable Bulbs Recommended (Not Included)

Light Glass Painted Cased White

INCLUDED CONTROLS



REMOTE CONTROL

- 3 forward speeds & motor off
- lights on/off with fullrange dimming

FAN FEATURES

 $\textbf{Mounting Slope/Pitch} \ 35^{\circ}$

 $\textbf{Location Rating} \ \, (\text{Dry})$

Hanging Weight 9.4kg

Body Material Cold Rolled Steel

Warranty Limited Lifetime Motor

MOTOR FEATURES

Motor Size/Type $172mm \times 20mm$, AC

Amps 0.253 on High

RPM (High/Low) 253/134

BLADE SPECS

Blades (4) included

Pitch	13°
Material	MDF

Blade Finish




Blonde Oak (side 1)



(side 2)

Min. Fixture Drop (from ceiling)	A: 34.3cm
Min. Blade Drop (from ceiling)	B: 23.3cm
Housing (width)	C: 25.6cm
Ceiling Canopy (width)	D: 16.5cm



AIR PERFORMANCE	
AIRFLOW Cubic ft. per minute on high	4594
POWER USAGE Watts on High (excludes lights)	60
AIRFLOW EFFICIENCY Cubic ft. per minute per Watt	77



BAYPORT 42" / 107cm bladespan

With a 107cm blade span, the Bayport is a more petite take on traditional American ceiling fans, making it well suited for smaller rooms. It is available in Antique Brass or White finishes, each featuring reversible blades with a choice of two finishes either side.















Code: HT-24174 Finish: Antique Brass



INCLUDED FEATURES

Downrods $1 \times 76 \text{mm}$

Mounting Options Standard, Angled, Flush Light kit Adaptable (see page 165)

FAN FEATURES

 $\textbf{Mounting Slope/Pitch} \ 35^{\circ}$ **Location Rating** (Dry)

Hanging Weight 6.5kg

Body Material Cold Rolled Steel Warranty Limited Lifetime Motor

BLADE SPECS

Blades (4) included

13° Pitch MDF Material

INCLUDED CONTROLS



PULL CHAIN

• 3 forward speeds & motor off

MOTOR FEATURES

Motor Size/Type $172mm \times 12mm$, AC

Amps 0.254 on High

RPM (High/Low) 240/123

Blade Finish

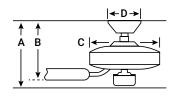


Rosewood (side 1)



Medium Oak (side 2)

Min. Fixture Drop (from ceiling)	A: 32.7cm
Min. Blade Drop (from ceiling)	B: 29.1cm
Housing (width)	C: 24.1cm
Ceiling Canopy (width)	D: 15.8cm



AIR PERFORMANCE	
AIRFLOW	4137
Cubic ft. per minute on high	4137
POWER USAGE	62
Watts on High (excludes lights)	02
AIRFLOW	
EFFICIENCY	66
Cubic ft. per minute per Watt	













Code: HT-24170 Finish: White

INCLUDED FEATURES

Downrods 1 × 76mm

Mounting Options Standard, Angled, Flush

Light kit Adaptable (see page 165)

FAN FEATURES

 $\textbf{Mounting Slope/Pitch} \ 35^{\circ}$

Location Rating (Dry)

Hanging Weight 6.5kg

Body Material Cold Rolled Steel

Warranty Limited Lifetime Motor

BLADE SPECS

Blades (4) included

Pitch	13°
Material	MDF

INCLUDED CONTROLS



PULL CHAIN

3 forward speeds & motor off

MOTOR FEATURES

Motor Size/Type $172mm \times 12mm$, AC

Amps 0.254 on High

RPM (High/Low) 240/123

Blade Finish








(side 2)

Min. Fixture Drop (from ceiling)	A: 32.7cm
Min. Blade Drop (from ceiling)	B: 29.1cm
Housing (width)	C: 24.1cm
Ceiling Canopy (width)	D: 15.8cm



AIR PERFORMANCE	
AIRFLOW Cubic ft. per minute on high	4137
POWER USAGE Watts on High (excludes lights)	62
AIRFLOW EFFICIENCY Cubic ft. per minute per Watt	66















Code: HT-50644 Finish: Fresh White

INCLUDED FEATURES

Downrods 1×102 mm $\& 1 \times 51$ mm

Mounting Options Standard, Angled, Flush

Light Type 2 × 14W E27, Dimmable Bulbs

Recommended (Not Included)

Light Glass Painted Cased White

FAN FEATURES

 $\textbf{Mounting Slope/Pitch} \ 35^{\circ}$

Warranty Limited Lifetime Motor

INCLUDED CONTROLS



REMOTE CONTROL

- 3 forward speeds & motor off
- · lights on/off with fullrange dimming

Location Rating (Dry)

Hanging Weight 8.5kg

Body Material Cold Rolled Steel

MOTOR FEATURES

Motor Size/Type 153mm × 20mm, AC

RPM (High) 280

BLADE SPECS

Blades (3) included

Pitch	15°
Material	Composite

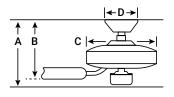
Blade Finish



(side 1)

Natural Wood (side 2)

Min. Fixture Drop (from ceiling)	A: 40.6cm
Min. Blade Drop (from ceiling)	B: 28.1cm
Housing (width)	C: 21.1cm
Ceiling Canopy (width)	D: 16.5cm



AIR PERFORMANCE	
AIRFLOW	2859
Cubic ft. per minute on high	2037
POWER USAGE	50
Watts on High (excludes lights)	30
AIRFLOW	
EFFICIENCY	57
Cubic ft. per minute per Watt	















Code: HT-50643 Finish: Brushed Nickel

INCLUDED FEATURES

Downrods 1×102 mm $\& 1 \times 51$ mm

Mounting Options Standard, Angled, Flush

Light Type $2 \times 14W$ E27, Dimmable Bulbs

Recommended (Not Included)

Light Glass Painted Cased White

FAN FEATURES

 $\textbf{Mounting Slope/Pitch} \ 35^{\circ}$

 $\textbf{Location Rating} \ \, (\text{Dry})$

Hanging Weight 8.5kg

Body Material Cold Rolled Steel

Warranty Limited Lifetime Motor

INCLUDED CONTROLS



REMOTE CONTROL

- 3 forward speeds & motor off
- · lights on/off with fullrange dimming

MOTOR FEATURES

Motor Size/Type $153mm \times 20mm$, AC

RPM (High) 280

BLADE SPECS

Blades (3) included

Pitch	15°
Material	Composite

Blade Finish








Natural Wood (side 2)

Min. Fixture Drop (from ceiling)	A: 40.6cm
Min. Blade Drop (from ceiling)	B: 28.1cm
Housing (width)	C: 21.1cm
Ceiling Canopy (width)	D: 16.5cm



AIR PERFORMANCE	
AIRFLOW Cubic ft. per minute on high	2859
POWER USAGE Watts on High (excludes lights)	50
AIRFLOW EFFICIENCY Cubic ft. per minute per Watt	57



CANFIELD 30" / 76cm bladespan

The petite Canfield ceiling fan has transitional appeal, partnering a traditional shape with a modern Brushed Nickel housing. The UV coated blades offer a Walnut or Cherry finish to suit a variety of small spaces in the home. Canfield can be used in rooms with large openings to the outdoors, where humidity will likely affect this area.













Code: KLF-CANFIELD-30-BN KICHLER.

Finish: Brushed Nickel

INCLUDED FEATURES

Downrods 1×152 mm

Mounting Options Standard, Angled, Flush

FAN FEATURES

Mounting Slope/Pitch 30°

Location Rating IP20 (Humid)

Hanging Weight 6.7kg

Body Material Steel

Warranty Limited Lifetime

BLADE SPECS

Blades (5) included

Pitch	24°
Material	UV Coated Wood

INCLUDED CONTROLS

PULL CHAIN

- 3 Speeds
- 3 Forward & Reverse
- Manual Reverse

MOTOR FEATURES

Motor Size/Type $153mm \times 17mm$, AC

Amps 0.22 on High

RPM (High/Low) 264/133

Blade Finish








Cherry (side 2)

Min. Fixture Drop (from ceiling)	A: 38cm
Min. Blade Drop (from ceiling)	B: 32cm
Housing (width)	C: 25cm
Ceiling Canopy (width)	D: 15cm



AIR PERFORMANCE	
AIRFLOW Cubic ft. per minute on high	2801
POWER USAGE Watts on High (excludes lights)	53.5
AIRFLOW EFFICIENCY Cubic ft. per minute per Watt	61



TERNA 15" / 38cm bladespan

Terna offers the fun and whimsy of a pinwheel, modernised. The size and scale make it ideal for use in small spaces or in multiples. Think walk in closets, dining nooks or over a desk.

















Code: KLF-TERNA-15-BN Finish: Brushed Nickel

KICHLER.

INCLUDED FEATURES

Downrods 1 × 114mm

Mounting Options Standard, Angled

Light Type $1 \times 10W$ LED, Integrated, Replaceable Module, Dimmable, 3000K, 80 CRI

Light Output 1116 lm

Light Glass Etched Cased Opal

INCLUDED CONTROLS



REMOTE CONTROL

- 3 forward speeds, reverse & motor off
- lights on/off with fullrange dimming

FAN FEATURES

Mounting Slope/Pitch 22° Location Rating IP20 (Dry) Hanging Weight 7.28kg **Body Material** Steel Warranty Limited Lifetime

MOTOR FEATURES

Motor Size/Type 153mm x 15mm, AC

Amps 0.158 on High

RPM (High/Low) 300/105

BLADE SPECS

Blades (5) included

Pitch	variable°
Material	Polycarbonate

Blade Finish

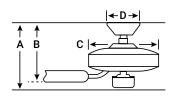






Champagne (side 2)

Min. Fixture Drop (from ceiling)	A: 50cm
Min. Blade Drop (from ceiling)	B: 49cm
Housing (width)	C: 27cm
Ceiling Canopy (width)	D: 16cm



AIR PERFORMANCE	
AIRFLOW	141
Cubic ft. per minute on high	141
POWER USAGE	36.1
Watts on High (excludes lights)	30.1
AIRFLOW	
EFFICIENCY	4
Cubic ft. per minute per Watt	













Code: KLF-TERNA-15-BB Finish: Oil Brushed Bronze

INCLUDED FEATURES

Downrods 1×114 mm

Mounting Options Standard, Angled

Light Type 1 × 10W LED, Integrated, Replaceable Module, Dimmable, 3000K, 80 CRI

Light Output 1116 lm

Light Glass Etched Cased Opal

INCLUDED CONTROLS



REMOTE CONTROL

- · 3 forward speeds, reverse & motor off
- lights on/off with fullrange dimming

FAN FEATURES

Mounting Slope/Pitch 22° Location Rating IP20 (Dry) Hanging Weight 7.28kg **Body Material** Steel

Warranty Limited Lifetime

MOTOR FEATURES

Motor Size/Type 153mm x 15mm, AC

Amps 0.158 on High

RPM (High/Low) 300/105

BLADE SPECS

Blades (5) included

Pitch	variable°
Material	Polycarbonate

Blade Finish

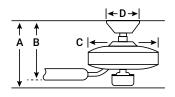






Oil Brushed Bronze (side 2)

Min. Fixture Drop (from ceiling)	A: 50cm
Min. Blade Drop (from ceiling)	B: 49cm
Housing (width)	C: 27cm
Ceiling Canopy (width)	D: 16cm



AIR PERFORMANCE	
AIRFLOW	141
Cubic ft. per minute on high	141
POWER USAGE	36.1
Watts on High (excludes lights)	30.1
AIRFLOW	_
EFFICIENCY	4
Cubic ft. per minute per Watt	





OUTDOOR CEILING FANS

Keep your cool outside. Our ceiling fans bring style and airflow to your favourite al fresco entertaining spaces. Each offers premium finishes and hardware designed to withstand the elements for years of worry-free performance. Best of all: these fans can also be used indoors — so you can carry the look inside.

Be sure to choose a fan rated for your particular space. If you are uncertain, see more info on page 4.

CONTENTS

Lehr	128
Ahrendale	130
Kevlar (60"/152cm)	132
Eris	134
Outdoor Elements II	138
Lehr II	142
Maribel	144
Patio	148
Outdoor Elements II	150
Trimaran	154
Kevlar (42"/107cm)	158
Sola	160



LEHR 80" / 203cm

This modern 80 inch Lehr ceiling fan brings you air with flair. The 7 long blades gently curve into the cylindrical housing creating the perfect contemporary touch for your home. This Antique Satin Silver fan is perfect for larger rooms and spaces. It is made of a composite material that is corrosion-resistant to withstand harsh outdoor elements such as extreme heat, saltwater spray, intense cold and constant UV exposure.















Code: KLF-LEHR-80-AS Finish: Antique Satin Silver

INCLUDED FEATURES

Downrods $1 \times 203 \text{mm}$

Mounting Options Standard, Angled

FAN FEATURES

Mounting Slope/Pitch 18°

Location Rating IP44 (Wet)

Hanging Weight 10kg

Body Material ABS

Warranty Limited Lifetime

BLADE SPECS

Blades (7) included

12° Pitch Material ABS

INCLUDED CONTROLS



REMOTE CONTROL

· 6 forward speeds, reverse & motor off

MOTOR FEATURES

Motor Size/Type 165L, DC

Amps 0.23 on High

RPM (High/Low) 73/35

Blade Finish

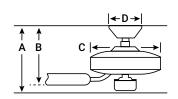






Antique Satin Silver (side 2)

Min. Fixture Drop (from ceiling)	A: 51cm
Min. Blade Drop (from ceiling)	B: 34cm
Housing (width)	C: 26cm
Ceiling Canopy (width)	D: 17cm



AIR PERFORMANCE	
AIRFLOW Cubic ft. per minute on high	8897
POWER USAGE Watts on High (excludes lights)	32.2
AIRFLOW EFFICIENCY Cubic ft. per minute per Watt	237

















Code: KLF-AHRENDALE-60-AVI

Finish: Anvil Iron

INCLUDED FEATURES

Downrods 1×114 mm

Mounting Options Standard, Angled

Light Type $1 \times 10W$ LED, Integrated, Replaceable Module, Dimmable, 3000K, 80 CRI

Light Output 1116 lm

Light Glass Etched Cased Opal

INCLUDED CONTROLS



REMOTE CONTROL

- · 3 forward speeds, reverse & motor off
- lights on/off with fullrange dimming

FAN FEATURES

Mounting Slope/Pitch 30° Location Rating IP44 (Wet) Hanging Weight 14.35kg **Body Material** Steel Warranty Limited Lifetime

MOTOR FEATURES

Motor Size/Type 188mm × 20mm, AC

Amps 0.28 on High

RPM (High/Low) 163/67

BLADE SPECS

Blades (5) included

Pitch	12°
Material	ABS

Blade Finish

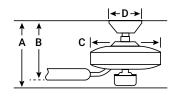


Distressed Antique Gray (side 1)



Distressed Antique Gray (sie 2)

Min. Fixture Drop (from ceiling)	A: 42cm
Min. Blade Drop (from ceiling)	B: 25cm
Housing (width)	C: 30cm
Ceiling Canopy (width)	D: 17cm



AIR PERFORMANCE	
AIRFLOW Cubic ft. per minute on high	6520
POWER USAGE Watts on High (excludes lights)	64.3
AIRFLOW EFFICIENCY Cubic ft. per minute per Watt	101



KEVLAR 60" / 152cm

The 60 inch Kevlar ceiling fan is IP44 rated and is an ideal choice for larger outdoor porches and patios. Smart detailing on the motor housing increases the stylish appeal. It is made of a composite material that is corrosion-resistant to withstand harsh outdoor elements such as extreme heat, saltwater spray, intense cold and constant UV exposure.















Code: KLF-KEVLAR-60-WHT

Finish: Matte White

INCLUDED FEATURES

Downrods 1×114 mm

Mounting Options Standard, Angled, Flush

FAN FEATURES

Mounting Slope/Pitch 18° Location Rating IP44 (Wet) Hanging Weight 11.9kg **Body Material** Aluminum

Warranty Limited Lifetime

BLADE SPECS

Blades (5) included

Pitch	14°
Material	ABS

INCLUDED CONTROLS

PULL CHAIN

- 3 Speeds
- 3 Forward & Reverse
- Manual Reverse



MOTOR FEATURES


Motor Size/Type $188mm \times 25mm$, AC

Amps 0.32 on High **RPM (High/Low)** 139/59

Blade Finish



Min. Fixture Drop (from ceiling)	A: 35cm
Min. Blade Drop (from ceiling)	B: 29cm
Housing (width)	C: 33cm
Ceiling Canopy (width)	D: 17cm



AIR PERFORMANCE	
AIRFLOW Cubic ft. per minute on high	6609
POWER USAGE Watts on High (excludes lights)	75.2
AIRFLOW EFFICIENCY Cubic ft. per minute per Watt	82



ERIS 60" / 152cm bladespan

Designed to nestle cleanly against the ceiling while still delivering a generous amount of airflow, Eris marries performance with style. Use inside or out – the sleek design, wet rating and 1,500-lumen dimmable light output bring room-filling light to a variety of gathering spaces, including open-air patios or decks.

















Code: KLF-ERIS-60-WN

Finish: Walnut

KICHLER.

INCLUDED FEATURES

Downrods Not Available

Mounting Options Flush

Light Type 1 × 10W LED, Integrated, Replaceable Module, Dimmable, 3000K, 80 CRI

Light Output 1116 lm

Light Glass Etched Cased Opal

INCLUDED CONTROLS



REMOTE CONTROL

- 3 forward speeds, reverse & motor off
- lights on/off with fullrange dimming

FAN FEATURES

Location Rating IP44 (Wet) Hanging Weight 11.69kg **Body Material** ABS

Warranty Limited Lifetime

MOTOR FEATURES

Motor Size/Type 188mm x 20mm, AC

Amps 0.289 on High

RPM (High/Low) 127/55

BLADE SPECS

Blades (3) included

Pitch	25°
Material	ABS

Blade Finish

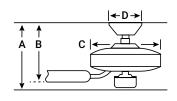






Walnut (side 2)

Min. Fixture Drop (from ceiling)	A: 29cm
Min. Blade Drop (from ceiling)	B: 23cm
Housing (width)	C: 25cm
Ceiling Canopy (width)	D: 20cm



AIR PERFORMANCE	
AIRFLOW Cubic ft. per minute on high	4043
POWER USAGE Watts on High (excludes lights)	66.4
AIRFLOW EFFICIENCY Cubic ft. per minute per Watt	61















Code: KLF-ERIS-60-BN Finish: Brushed Nickel

INCLUDED FEATURES

Downrods Not Available **Mounting Options** Flush

Light Type $1 \times 10W$ LED, Integrated, Replaceable Module, Dimmable, 3000K, 80 CRI

Light Output 1116 lm **Light Glass** Etched Cased Opal

INCLUDED CONTROLS



REMOTE CONTROL

- · 3 forward speeds, reverse & motor off
- lights on/off with fullrange dimming

FAN FEATURES

 $\textbf{Location Rating} \; \text{IP44 (Wet)}$ Hanging Weight 11.69kg **Body Material** ABS Warranty Limited Lifetime

MOTOR FEATURES

 $\textbf{Motor Size/Type} \ 188mm \times 20mm, \ AC$

Amps 0.289 on High **RPM (High/Low)** 127/55

BLADE SPECS

Blades (3) included 25° Pitch Material ABS

Blade Finish

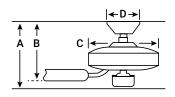






(side 2)

Min. Fixture Drop (from ceiling)	A: 29cm
Min. Blade Drop (from ceiling)	B: 23cm
Housing (width)	C: 25cm
Ceiling Canopy (width)	D: 20cm



AIR PERFORMANCE	
AIRFLOW Cubic ft. per minute on high	4043
POWER USAGE	66.4
Watts on High (excludes lights) AIRFLOW	00.4
EFFICIENCY	61
Cubic ft. per minute per Watt	



OUTDOOR ELEMENTS II 54" / 137cm

The Outdoor Elements II ceiling fans are IP44-rated and so can be safely used in wet conditions. This model features blades with a unique Palm Leaf pattern on one side and Wicker on the other to give a choice of natural looking styles to complement any outdoor space.

















Code: HT-24323 Finish: New Bronze



INCLUDED FEATURES

Downrods $1 \times 76 \text{mm}$

Mounting Options Standard, Angled

Light kit Adaptable (see page 165)

FAN FEATURES

Mounting Slope/Pitch 35°

Location Rating IP44 (Wet)

Hanging Weight 10.4kg **Body Material** Aluminum

Warranty Limited Lifetime Motor

BLADE SPECS

Blades (5) included

Pitch	14°
Material	Plastic

INCLUDED CONTROLS



PULL CHAIN

• 3 forward speeds & motor off

MOTOR FEATURES

Motor Size/Type $172mm \times 20mm$, AC

Amps 0.239 on High

RPM (High/Low) 143/72

Blade Finish




Antique Dark Wicker (side 1)



Antique Dark Palm Leaves (side 2)

Min. Fixture Drop (from ceiling)	A: 35.7cm
Min. Blade Drop (from ceiling)	B: 31.4cm
Housing (width)	C: 29.2cm
Ceiling Canopy (width)	D: 16.3cm



AIR PERFORMANCE	
AIRFLOW Cubic ft. per minute on high	5370
POWER USAGE Watts on High (excludes lights)	52
AIRFLOW EFFICIENCY Cubic ft. per minute per Watt	103















Code: HT-24325 Finish: Raw Aluminum

INCLUDED FEATURES

Downrods 1 × 76mm

Mounting Options Standard, Angled

Light kit Adaptable (see page 165)

FAN FEATURES

 $\textbf{Mounting Slope/Pitch} \ 35^{\circ}$

Location Rating IP44 (Wet)

Hanging Weight 10.4kg

Body Material Aluminum

Warranty Limited Lifetime Motor

BLADE SPECS

Blades (5) included

Pitch	14°
Material	Plastic

INCLUDED CONTROLS



PULL CHAIN

3 forward speeds & motor off

MOTOR FEATURES

Motor Size/Type $172mm \times 20mm$, AC

Amps 0.239 on High

RPM (High/Low) 143/72

Blade Finish




Natural Ruby Wicker (side 1)



Natural Ruby Palm Leaf (side 2)

Min. Fixture Drop (from ceiling)	A: 35.7cm
Min. Blade Drop (from ceiling)	B: 31.4cm
Housing (width)	C: 29.2cm
Ceiling Canopy (width)	D: 16.3cm



AIR PERFORMANCE	
AIRFLOW	5370
Cubic ft. per minute on high	33/0
POWER USAGE	52
Watts on High (excludes lights)	32
AIRFLOW	
EFFICIENCY	103
Cubic ft. per minute per Watt	



LEHR II 54" / 137cm bladespan

The LehrTM II, in Antique Satin Silver is a smaller 54-inch model, making it practical for residential applications. The LehrTM II is made of a composite material that is corrosion-resistant to withstand harsh outdoor elements such as extreme heat, saltwater spray, intense cold and constand UV exposure.















Code: KLF-LEHR2-54-AS Finish: Antique Satin Silver

INCLUDED FEATURES

Downrods 1 × 203mm

Mounting Options Standard, Angled

FAN FEATURES

Mounting Slope/Pitch 18°

Location Rating IP44 (Wet)

Hanging Weight 6.9kg

Body Material ABS

Warranty Limited Lifetime

BLADE SPECS

Blades (7) included

12° Pitch Material ABS

INCLUDED CONTROLS



REMOTE CONTROL

• 6 forward speeds, reverse & motor off

MOTOR FEATURES

Motor Size/Type 125, DC

Amps 0.2 on High

RPM (High/Low) 107/45

Blade Finish




Antique Satin Silver (side 1)



Antique Satin Silver (side 2)

Min. Fixture Drop (from ceiling)	A: 51cm
Min. Blade Drop (from ceiling)	B: 34cm
Housing (width)	C: 26cm
Ceiling Canopy (width)	D: 17cm



AIR PERFORMANCE	
AIRFLOW Cubic ft. per minute on high	5603
POWER USAGE Watts on High (excludes lights)	27.3
AIRFLOW EFFICIENCY Cubic ft. per minute per Watt	165



MARIBEL 52" / 132cm bladespan

The Maribel ceiling fan is IP44-rated and so can be safely used in wet conditions. It features a slim profile with sleek transitional styled elements, available in either a New Bronze or White finish with complementary coloured plastic blades. The adjustable design offers two mounting options; standard or angled for sloped ceilings.

















Code: HT-50555 Finish: New Bronze

INCLUDED FEATURES

Downrods $1 \times 76 \text{mm}$

Mounting Options Standard, Angled

Light kit Adaptable (see page 165)

FAN FEATURES

 $\textbf{Mounting Slope/Pitch} \ 35^{\circ}$

Location Rating IP44 (Wet)

Hanging Weight 8.8kg

Body Material Aluminum

Warranty Limited Lifetime Motor

BLADE SPECS

Blades (5) included

13° Pitch Plastic Material

INCLUDED CONTROLS



PULL CHAIN

3 forward speeds & motor off

MOTOR FEATURES

Motor Size/Type $172mm \times 20mm$, AC

Amps 0.292 on High

RPM (High/Low) 193/84

Blade Finish

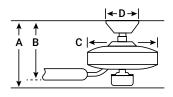


Walnut (side 1)



Walnut (side 2)

Min. Fixture Drop (from ceiling)	A: 31.3cm
Min. Blade Drop (from ceiling)	B: 28.9cm
Housing (width)	C: 31cm
Ceiling Canopy (width)	D: 17.2cm



AIR PERFORMANCE	
AIRFLOW Cubic ft. per minute on high	6068
POWER USAGE	63
Watts on High (excludes lights) AIRFLOW	03
EFFICIENCY	96
Cubic ft. per minute per Watt	



MARIBEL 52" / 132cm bladespan

The Maribel ceiling fan is IP44-rated and so can be safely used in wet conditions. It features a slim profile with sleek transitional styled elements, available in either a New Bronze or White finish with complementary coloured plastic blades. The adjustable design offers two mounting options; standard or angled for sloped ceilings.

















Code: HT-50557

Finish: White

INCLUDED FEATURES

Downrods 1 × 76mm

Mounting Options Standard, Angled

Light kit Adaptable (see page 165)

FAN FEATURES

 $\textbf{Mounting Slope/Pitch} \ 35^{\circ}$

Location Rating IP44 (Wet)

Hanging Weight 8.8kg

Body Material Aluminum

Warranty Limited Lifetime Motor

BLADE SPECS

Blades (5) included

13° Pitch Material Plastic

INCLUDED CONTROLS



PULL CHAIN

3 forward speeds & motor off

MOTOR FEATURES

Motor Size/Type $172mm \times 20mm$, AC


Amps 0.292 on High

RPM (High/Low) 193/84

Blade Finish



Min. Fixture Drop (from ceiling)	A: 31.3cm
Min. Blade Drop (from ceiling)	B: 28.9cm
Housing (width)	C: 31cm
Ceiling Canopy (width)	D: 17.2cm



AIR PERFORMANCE	
AIRFLOW Cubic ft. per minute on high	6068
POWER USAGE Watts on High (excludes lights)	63
AIRFLOW EFFICIENCY Cubic ft. per minute per Watt	96



LYNDON PATIO 52" / 132cm bladespan

The 52 inch Lyndon Patio fan is finished in Olde Bronze with reversible blades in either Medium or Dark Walnut. It co-ordinates with the Lyndon outdoor collection and is IP23 rated for covered outdoor living areas.

















KICHLER.

Code: KLF-LYNDON-52-OZ

Finish: Olde Bronze

INCLUDED FEATURES

Downrods 1×114 mm

Mounting Options Standard, Angled **Light Type** $3 \times 8W$ LED E27, Bulbs Not

Included

Light Glass Clear Seeded

FAN FEATURES

Mounting Slope/Pitch 30°

Location Rating IP23 (Damp) Hanging Weight 10.67kg

Body Material Steel

Warranty Limited Lifetime

BLADE SPECS

Blades (5) included

Pitch 13° Material ABS

INCLUDED CONTROLS



REMOTE CONTROL

- 3 forward speeds & motor off
- · lights on/off

MOTOR FEATURES

Motor Size/Type $172mm \times 15mm$, AC

Amps 0.238 on High

RPM (High/Low) 156/75

Blade Finish

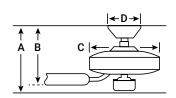


Medium Walnut (side 1)



Dark Walnut (side 2)

Min. Fixture Drop (from ceiling)	A: 48cm
Min. Blade Drop (from ceiling)	B: 34cm
Housing (width)	C: 24cm
Ceiling Canopy (width)	D: 17cm



AIR PERFORMANCE	
AIRFLOW	4915
Cubic ft. per minute on high	4713
POWER USAGE	54.7
Watts on High (excludes lights)	34./
AIRFLOW	
EFFICIENCY	90
Cubic ft. per minute per Watt	



OUTDOOR ELEMENTS II 52" / 132cm

The Outdoor Elements II ceiling fans are IP44-rated and so can be safely used in wet conditions. This model features five blades made from Solid Teak and has a Weathered Brick finish. The adjustable design allows for installation on standard or angled ceilings.

















Code: HT-24324

Finish: Weathered Brick

INCLUDED FEATURES

Downrods $1 \times 76 \text{mm}$

Mounting Options Standard, Angled

Light kit Adaptable (see page 165)

FAN FEATURES

 $\textbf{Mounting Slope/Pitch} \ 35^{\circ}$

Location Rating IP44 (Wet)

Hanging Weight 9.5kg

Body Material Aluminum

Warranty Limited Lifetime Motor

BLADE SPECS

Blades (5) included

Pitch	14°
Material	Carved Wood

INCLUDED CONTROLS



PULL CHAIN

3 forward speeds & motor off

MOTOR FEATURES

Motor Size/Type $172mm \times 20mm$, AC

Amps 0.239 on High

RPM (High/Low) 143/72

Blade Finish




Teak (side 1)



Teak (side 2)

Min. Fixture Drop (from ceiling)	A: 35.7cm
Min. Blade Drop (from ceiling)	B: 31.4cm
Housing (width)	C: 29.2cm
Ceiling Canopy (width)	D: 16.3cm



AIR PERFORMANCE	
AIRFLOW Cubic ft. per minute on high	5370
POWER USAGE Watts on High (excludes lights)	52
AIRFLOW EFFICIENCY Cubic ft. per minute per Watt	103



OUTDOOR ELEMENTS II 52" / 132cm

The Outdoor Elements II ceiling fans are IP44-rated and so can be safely used in wet conditions. The White model features five White plastic blades with a slight curved peak on their tips. The adjustable design allows for installation on standard or angled ceilings.

















Code: HT-24326 Finish: Satin White

INCLUDED FEATURES

Downrods 1 × 76mm

Mounting Options Standard, Angled

Light kit Adaptable (see page 165)

FAN FEATURES

 $\textbf{Mounting Slope/Pitch} \ 35^{\circ}$

Location Rating IP44 (Wet)

Hanging Weight 10.3kg

Body Material Aluminum

Warranty Limited Lifetime Motor

BLADE SPECS

Blades (5) included

Pitch	14°
Material	Plastic

INCLUDED CONTROLS



PULL CHAIN

3 forward speeds & motor off

MOTOR FEATURES

Motor Size/Type $172mm \times 20mm$, AC


Amps 0.239 on High

RPM (High/Low) 143/72

Blade Finish



Min. Fixture Drop (from ceiling)	A: 35.7cm
Min. Blade Drop (from ceiling)	B: 31.4cm
Housing (width)	C: 29.2cm
Ceiling Canopy (width)	D: 16.3cm



AIR PERFORMANCE	
AIRFLOW	5370
Cubic ft. per minute on high	33/0
POWER USAGE	52
Watts on High (excludes lights)	32
AIRFLOW	
EFFICIENCY	103
Cubic ft. per minute per Watt	



TRIMARAN 52" / 132cm bladespan

Pergolas and patios stay cool and stylish with the Trimaran modern outdoor ceiling fan. This wet-rated fan is corrosion-resistant, salt-air resistant, and engineered for the elements. It's a perfect fit for large outdoor spaces in beachside and lakefront homes.

















Code: HT-50942 Finish: Fresh White



INCLUDED FEATURES

Downrods $1 \times 102 \text{mm} \& 1 \times 51 \text{mm}$ **Mounting Options** Standard, Angled, Flush

FAN FEATURES

 $\textbf{Mounting Slope/Pitch} \ 35^{\circ}$ Location Rating IP44 (Wet) Hanging Weight 8.7kg **Body Material** Aluminum Warranty Limited Lifetime Motor

BLADE SPECS

Blades (3) included Plastic Material

INCLUDED CONTROLS



WALL CONTROL

- 3 forward speeds & motor off
- includes 2 plates, square and rectangle

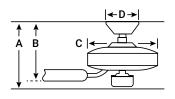
MOTOR FEATURES

Motor Size/Type $172mm \times 20mm$, AC **RPM (High)** 167

Blade Finish



Min. Fixture Drop (from ceiling)	A: 32cm
Min. Blade Drop (from ceiling)	B: 28.1cm
Housing (width)	C: 25cm
Ceiling Canopy (width)	D: 17.1cm



AIR PERFORMANCE	
AIRFLOW Cubic ft. per minute on high	5383
POWER USAGE Watts on High (excludes lights)	64
AIRFLOW EFFICIENCY Cubic ft. per minute per Watt	84















Code: HT-50943

Finish: Premier Bronze

INCLUDED FEATURES

Downrods 1×102 mm $\& 1 \times 51$ mm

Mounting Options Standard, Angled, Flush

FAN FEATURES

 $\textbf{Mounting Slope/Pitch} \ 35^{\circ}$ Location Rating IP44 (Wet) Hanging Weight 8.7kg **Body Material** Aluminum Warranty Limited Lifetime Motor

BLADE SPECS

Blades (3) included Plastic Material

INCLUDED CONTROLS



WALL CONTROL

- 3 forward speeds & motor off
- includes 2 plates, square and rectangle

MOTOR FEATURES

Motor Size/Type $172mm \times 20mm$, AC **RPM (High)** 167


Blade Finish



(side 1)



Min. Fixture Drop (from ceiling)	A: 32cm
Min. Blade Drop (from ceiling)	B: 28.2cm
Housing (width)	C: 24.9cm
Ceiling Canopy (width)	D: 17.1cm



AIR PERFORMANCE	
AIRFLOW Cubic ft. per minute on high	5383
POWER USAGE Watts on High (excludes lights)	64
AIRFLOW EFFICIENCY Cubic ft. per minute per Watt	84



KEVLAR 42" / 107cm

The 42 inch Kevlar ceiling fan is IP44 rated and is an ideal choice for larger outdoor porches and patios. Smart detailing on the motor housing increases the stylish appeal. It is made of a composite material that is corrosion-resistant to withstand harsh outdoor elements such as extreme heat, saltwater spray, intense cold and constant UV exposure.















KICHLER.

Code: KLF-KEVLAR-42-WHT

Finish: Matte White

INCLUDED FEATURES

Downrods 1×114 mm

Mounting Options Standard, Angled, Flush

FAN FEATURES

Mounting Slope/Pitch 30°

Location Rating IP44 (Wet)

Hanging Weight 8.1kg

Body Material Aluminum

Warranty Limited Lifetime

BLADE SPECS

Blades (5) included

Pitch	14°
Material	ABS

INCLUDED CONTROLS

PULL CHAIN

- 3 Speeds
- 3 Forward & Reverse
- Manual Reverse



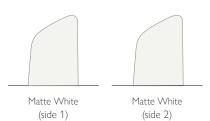
MOTOR FEATURES

Motor Size/Type $153mm \times 18mm$, AC


Amps 0.24 on High

RPM (High/Low) 214/100

Blade Finish



Min. Fixture Drop (from ceiling)	A: 35cm
Min. Blade Drop (from ceiling)	B: 29cm
Housing (width)	C: 33cm
Ceiling Canopy (width)	D: 17cm



AIR PERFORMANCE	
AIRFLOW Cubic ft. per minute on high	3939
POWER USAGE	56.8
Watts on High (excludes lights) AIRFLOW	30.0
EFFICIENCY	74
Cubic ft. per minute per Watt	



SOLA 34" / 86cm bladespan

The Sola collection from Kichler is available in Matte White and Brushed Nickel. It can be used outside and features integrated dimmable LED lighting and flush mount installation. The globe inspired motor housing shape brings delightful style to any space. A metal fixture cap is included for non-light use installations.



















Code: KLF-SOLA-34-WHT Finish: Matte White

KICHLER.

INCLUDED FEATURES

Downrods Not Available **Mounting Options** Flush

Light Type $1 \times 10W$ LED, Integrated, Replaceable Module, Dimmable, 3000K, 80 CRI

Light Output 1116 lm

Light Glass Etched Cased Opal

INCLUDED CONTROLS



REMOTE CONTROL

- · 3 forward speeds, reverse & motor off
- lights on/off with fullrange dimming

FAN FEATURES

Location Rating IP23 (Damp) Hanging Weight 6.94kg **Body Material** Steel Warranty Limited Lifetime

MOTOR FEATURES

Motor Size/Type 172mm x 12mm, AC Amps 0.234 on High


RPM (High/Low) 247/123

BLADE SPECS

Blades (3) included 22° Pitch

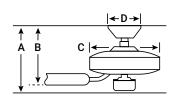
ABS Material

Blade Finish



Matte White (side 2)

Min. Fixture Drop (from ceiling)	A: 28cm
Min. Blade Drop (from ceiling)	B: 18cm
Housing (width)	C: 22cm
Ceiling Canopy (width)	D: 17cm



AIR PERFORMANCE	
AIRFLOW	4048
Cubic ft. per minute on high	
POWER USAGE	53.8
Watts on High (excludes lights)	33.0
AIRFLOW	
EFFICIENCY	75
Cubic ft. per minute per Watt	















KICHLER.

Code: KLF-SOLA-34-BN Finish: Brushed Nickel

INCLUDED FEATURES

Downrods Not Available **Mounting Options** Flush

Light Type $1 \times 10W$ LED, Integrated, Replaceable Module, Dimmable, 3000K, 80 CRI

Light Output 1116 lm

Light Glass Etched Cased Opal

INCLUDED CONTROLS



REMOTE CONTROL

- · 3 forward speeds, reverse & motor off
- lights on/off with fullrange dimming

FAN FEATURES

Location Rating IP23 (Damp) Hanging Weight 6.94kg **Body Material** Steel Warranty Limited Lifetime

MOTOR FEATURES

Motor Size/Type 172mm x 12mm, AC

Amps 0.234 on High

RPM (High/Low) 247/123


BLADE SPECS

Blades (3) included 22° Pitch Material ABS

Blade Finish



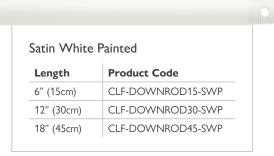
Min. Fixture Drop (from ceiling)	A: 28cm
Min. Blade Drop (from ceiling)	B: 18cm
Housing (width)	C: 22cm
Ceiling Canopy (width)	D: 17cm



AIR PERFORMANCE	
AIRFLOW Cubic ft. per minute on high	4048
POWER USAGE Watts on High (excludes lights)	53.8
AIRFLOW EFFICIENCY Cubic ft. per minute per Watt	75

KICHLER DOWNROD EXTENSIONS

All semi-flush ceiling fans come complete with one short downrod between 4 - 7" long (102 - 203mm). You can check the downrod section on each product page to find out what the length is for your chosen fan. This rod can be added to or replaced with our downrod extension accessories.



Satin Black P	ainted	
Length	Product Code	
6" (15cm)	CLF-DOWNROD15-SBP	
12" (30cm)	CLF-DOWNROD30-SBP	
18" (45cm)	CLF-DOWNROD45-SBP	



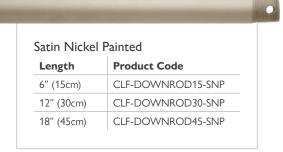




Image: KLF-XETY-56-OZ shown with Old Bronze downrods

HUNTER LIGHT ACCESSORIES



Flight Light Kit 50900

Includes finials in White and Brushed Nickel Two E27 sockets Rated at max 13-watt



Contemporary Light Kit 24301 Brushed Nickel (shown) 24304 Graphite

24307 White One E27 socket Rated at max 60-watt



Opal Schoolhouse Globe

22515 - 8" Globe (shown) 22555 - 10" Globe

Glass only



Contemporary Schoolhouse Globe

22565

Glass only



Swirled Marble Bowl

Includes finials in Brushed Nickel, Bright Brass, Antique Brass. White, and New Bronze

Two E27 sockets Rated at max 60-watt



Scavo Bowl

Includes finials in Brushed Nickel, Satin Brass, White, and **Bright Brass**

Two E27 sockets Rated at max 60-watt



Amber Bowl

Includes finials in New Bronze, Amber Bronze, Antique Brass, and Weathered Bronze

Two E27 sockets Rated at max 60-watt



Frosted Opal Bowl

Includes finials in Brushed Nickel, Bright Brass, Antique Brass. White, and New Bronze

Two E27 sockets Rated at max 60-watt



3 Light Flush Mount

24310 - Antique Brass

24312 - Bright Brass

24316 - White

24318 - Brushed Nickel

24319 - New Bronze (shown)

Three E27 sockets Rated at max 60-watt



Globe Adapter

24432 - White (shown)

24434 - Bright Brass

24435 - Brushed Chrome



Angra Outdoor Light Kit

50910 - New Bronze (shown)

50911 - White

One E27 socket Rated at max 60-watt





Outdoor Light Kit

24335 - New Bronze (shown)

24336 - White

24337 - Raw Aluminum

Two E27 sockets Rated at max 13-watt



Wet rated

HUNTER CONTROLS



3-Speed and light dimming remote 99390





240v 3-Speed Wall Control (w/Light)

24757

Includes 2 wall plates: square and rectangular





240v 3-Speed Wall Control (No Light)

24758

Includes 2 wall plates: square and rectangular

HUNTER DOWNROD EXTENSIONS

		12" (30cm)	18" (45cm)	24" (61cm)	36" (91cm)	48" (122cm)	60" (152cm)	72" (183cm)
	Antique Brass Indoor	22719	22729	26319	26329	26339	23190	23060
	Black Indoor	25144	25145	25146	25147	25148	25149	25150
	Bronze Patina Indoor	28206	28207	28208	28209	28210	×	х
/	Brushed Nickel Indoor	26019	26020	26021	26022	26023	26024	26025
)	Fresh White Indoor	99700	99701	99702	99703	99704	99705	99706
	Matte Silver Indoor	99301	99302	99303	99304	99305	99306	99307
	New Bronze Indoor	26041	26042	26043	26044	26045	26046	26047
	Noble Bronze Indoor	99294	99295	99296	99297	99298	99299	99300
	Premier Bronze Indoor	99708	99709	99710	99711	99712	99713	99714

	12" (30cm)	18" (45cm)	24" (61cm)	36" (91cm)	48" (122cm)	60" (152cm)	72" (183cm)
Matte Silver All-Weather	99730	99731	99732	99733	99734	×	x
Matte Black All-Weather	99738	99739	99740	99741	99742	×	х
Fresh White All-Weather	99746	99747	99748	99749	99750	×	х
Noble Bronze All-Weather	99755	99756	99757	99758	99759	x	x

Hunter Downrods are 3/4" (19mm) diameter.



Image: HT-50629 shown with Fresh White downrods








COMMERCIAL AND INDUSTRIAL CEILING FANS

These fans are purposefully made with large open spaces in mind. They are ideal for industrial and commercial buildings where openings to the outdoors and constant throughfair make it impractical to control the temperature with air-conditioning.

We have many customisation options available, from finish and size to input power options to ensure we have the right fans for you.

CONTENTS

Trak (commercial)	170-173
Titan (industrial)	176-177
Eco (industrial)	178-179















LIGHT OPTIONAL

Finish: Matte Black

Hunter

SIZES AVAILABLE

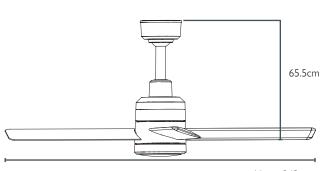








Custom made to order



Motor	Reversible, 8-speed DC Motor
Optional Light	30W LED, 900 Lumens, 30 LM/W
Blades Material	6061-T6 Aircraft Grade aluminium
Housing Material	Prime Plastic
Safety Cable	1/4" 7x19 Safety Cable
Finish Colours	Fresh White, Matte Silver, Matte Black
Control options	Remote control included
Downrod Sizes	24" / 60cm, 36" / 91cm, 48" / 122cm, 60" / 152cm Included standard downrod 11" / 28cm
Warranty	3 years

DIAMETER	LOCATION	MAX. AMPS	MAX. AFFECTED AREA	MAX. VELOCITY	CFM*1	FAN WATTS AT MAX.*2	WEIGHT
60" / 152cm	Indoor & Outdoor. IP45	1.16A	20ft diameter / 400 sq. ft 6m diameter / 37.16m ²	9.82 MPH 4.39 M/S	13,032	91.2	48 Lbs 21.77 kg
72" / 182cm	Indoor & Outdoor. IP45	1.16A	24ft diameter / 576 sq. ft 7.31m diameter / 53.51m ²	9.31 MPH 4.16 M/S	17,895	103	48.5 Lbs 22 kg
84" / 213cm	Indoor & Outdoor. IP45	1.16A	28ft diameter / 784 sq. ft 8.53m diameter / 72.83m ²	8.51 MPH 3.80 M/S	22,110	90.7	49 Lbs 22.22 kg
96" / 243cm	Indoor & Outdoor. IP45	1.16A	32ft diameter / 1,024 sq. ft 9.75m diameter / 95.13m ²	8 MPH 3.75 M/S	24,758	118.7	49.5 Lbs 22.45 kg

^{*1} CFM AMCA 230-15 *2 Wattage data without light.











SIZES AVAILABLE









65.5cm

Up to 243cm

Custom made to order

Finish: Fresh White

Motor	Reversible, 8-speed DC Motor
Optional Light	30W LED, 900 Lumens, 30 LM/W
Blades Material	6061-T6 Aircraft Grade aluminium
Housing Material	Prime Plastic
Safety Cable	1/4" 7×19 Safety Cable
Finish Colours	Fresh White, Matte Silver, Matte Black
Control options	Remote control included
Downrod Sizes	24" / 60cm, 36" / 91cm, 48" / 122cm, 60" / 152cm Included standard downrod 11" / 28cm
Warranty	3 years

			T		1		
DIAMETER	LOCATION	MAX. AMPS	MAX. AFFECTED AREA	MAX. VELOCITY	CFM*1	FAN WATTS AT MAX.*2	WEIGHT
60" / 152cm	Indoor & Outdoor. IP45	1.16A	20ft diameter / 400 sq. ft 6m diameter / 37.16m ²	9.82 MPH 4.39 M/S	13,032	91.2	48 Lbs 21.77 kg
72" / 182cm	Indoor & Outdoor. IP45	1.16A	24ft diameter / 576 sq. ft 7.31m diameter / 53.51m ²	9.31 MPH 4.16 M/S	17,895	103	48.5 Lbs 22 kg
84" / 213cm	Indoor & Outdoor. IP45	1.16A	28ft diameter / 784 sq. ft 8.53m diameter / 72.83m ²	8.51 MPH 3.80 M/S	22,110	90.7	49 Lbs 22.22 kg
96" / 243cm	Indoor & Outdoor. IP45	1.16A	32ft diameter / 1,024 sq. ft 9.75m diameter / 95.13m ²	8 MPH 3.75 M/S	24,758	118.7	49.5 Lbs 22.45 kg

^{*1} CFM AMCA 230-15 *2 Wattage data without light.











SIZES AVAILABLE

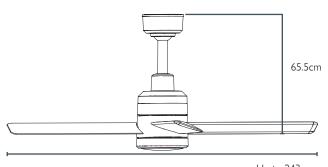








Finish: Matte Silver



Un	to	243cm
OΡ	w	Z 13C111

Motor	Reversible, 8-speed DC Motor
Optional Light	30W LED, 900 Lumens, 30 LM/W
Blades Material	6061-T6 Aircraft Grade aluminium
Housing Material	Prime Plastic
Safety Cable	1/4" 7×19 Safety Cable
Finish Colours	Fresh White, Matte Silver, Matte Black
Control options	Remote control included
Downrod Sizes	24" / 60cm, 36" / 91cm, 48" / 122cm, 60" / 152cm Included standard downrod 11" / 28cm
Warranty	3 years

					,		
DIAMETER	LOCATION	MAX. AMPS	MAX. AFFECTED AREA	MAX. VELOCITY	CFM*1	FAN WATTS AT MAX.*2	WEIGHT
60" / 152cm	Indoor & Outdoor. IP45	1.16A	20ft diameter / 400 sq. ft 6m diameter / 37.16m ²	9.82 MPH 4.39 M/S	13,032	91.2	48 Lbs 21.77 kg
72" / 182cm	Indoor & Outdoor. IP45	1.16A	24ft diameter / 576 sq. ft 7.31m diameter / 53.51m ²	9.31 MPH 4.16 M/S	17,895	103	48.5 Lbs 22 kg
84" / 213cm	Indoor & Outdoor. IP45	1.16A	28ft diameter / 784 sq. ft 8.53m diameter / 72.83m ²	8.51 MPH 3.80 M/S	22,110	90.7	49 Lbs 22.22 kg
96" / 243cm	Indoor & Outdoor. IP45	1.16A	32ft diameter / 1,024 sq. ft 9.75m diameter / 95.13m ²	8 MPH 3.75 M/S	24,758	118.7	49.5 Lbs 22.45 kg

^{*1} CFM AMCA 230-15 *2 Wattage data without light.

WHAT ARE HIGH VOLUME LOW SPEED (HVLS) FANS?

High Volume Low Speed (HVLS) fans move large quantities of air down towards the floor at a low speed. When the air columns hits the floor, it changes direction and moves the air outward in a 360-degree direction, which then migrates to every nook and corner of the workpace.

The wind created by the fan mimics a natural breeze-like feeling on the skin that feels like its 4-5°C cooler, which is far more comfortable than wind produced by an ordinary HVAC system.

LOW ENERGY CONSUMPTION

HVLS fans can reduce winter destratification and summer cooling costs by as much as 30%. HVLS fans cost just pennies an hour to operate. The result: Your HVLS fan investment will likely pay for itself in less than a year.

Air conditioning a large building can be expensive and complex. Size, occupancy, loading docks, and large doors and windows make consistent indoor climate control difficult. A HVLS fan can help move air-conditioned air throughout the facility, keeping temperatures consistent, and in many cases, allow the thermostat set point to be raised by up to 4 degrees while maintaining the same level of comfort.

A HVLS fan redirects warm air at the ceiling to the floor level, while cooler air at the floor is pulled up - reducing unnecessary heating and cutting energy use by up to 30%.

WHY HUNTER?

Hunter make the most efficient fans in the world, which gives you massive performance while using less power. Less power leads to lower operating cost and year-round saving for you. Save on energy usage compared to other HVLS fans and up to 12 times the air movement of conventional high-speed fans.

HVLS FAN BENEFITS



Refresh environment's temperature



Avoid heat and fatigue accidents in employees



Provide a constant airflow inside installation area



Distribute, mix and move air throughout the area, avoiding hot/cold spots



Reduce dust



Reduce relative humidity, creating a drier and cooler environment



Get rid of insects inside finished product area or general working areas



Reduce strong odors







SIZES AVAILABLE





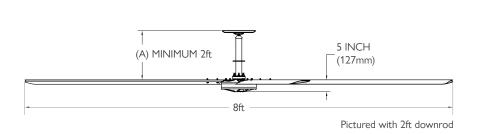








Custom made to order



Input Power Options	 AC 1PH 200-240V AC 3PH 200-240V AC 3PH 380-480V (All 50-60Hz)
Blades Material	6005A Structural Grade Aluminium
Downrod Sizes	24" / 60cm (1 included), 36" / 91cm, 48" / 122cm, 60" / 152cm, 72" / 183cm, 84" / 213cm, 96" / 244cm, 108" / 274cm, 120" / 305cm
Warranty	15 years

DIAMETER	LOCATION	POWER	MAX. AFFECTED AREA	MAX. SPEED	NOISE	FAN MAX. WATTS	WEIGHT
14 ft / 4.3m	Indoor Only (Damp)	3/4 HP	7,744 sq. ft / 719m²	105 RPM	<55dB	650	168 Lbs 76.2 kg
16 ft / 4.9m	Indoor Only (Damp)	1 HP	10,000 sq. ft / 930m²	102 RPM	<55dB	1075	175 Lbs 79 kg
18 ft / 5.5m	Indoor Only (Damp)	1 HP	12,769 sq. ft / 1,186m²	95 RPM	<55dB	1010	183 Lbs 83 kg
20 ft / 6.1m	Indoor Only (Damp)	1 HP	15,625 sq. ft / 1,451m ²	82 RPM	<55dB	820	190 Lbs 86 kg
24 ft / 7.3m	Indoor Only (Damp)	1 HP	22,500 sq. ft / 2,090m ²	70 RPM	<55dB	1065	204 Lbs 93 kg



Hunter industrial ECO high-volume, low-speed fan is the most lightweight and economical industrial fan in the market. With a wide range of diameters, spaces like auto shops, fitness centres, and warehouses can experience controlled temperatures. The ECO utilises a custom direct drive motor specifically designed for the industrial fan market and blades designed by aerospace engineers.

















SIZES AVAILABLE









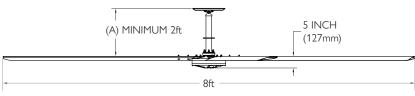












Pictured with 2ft downrod

Custom made to order

Input Power Options	 AC 1PH 200-240V AC 3PH 200-240V AC 3PH 380-480V (All 50-60Hz) 		
Blades Material	6005A Structural Grade Aluminium. Matte Black.		
Power	5/8 HP		
Noise	<55dB		
Downrod Sizes	24" / 60cm (1 included), 36" / 91cm, 48" / 122cm, 60" / 152cm, 72" / 183cm, 84" / 213cm, 96" / 244cm, 108" / 274cm, 120" / 305cm		
Warranty	10 years		

DIAMETER	LOCATION	FAN SPACING	MAX. AFFECTED AREA	MAX. SPEED	FAN MAX. WATTS	WEIGHT
8 ft / 2.5m	Indoor Only (Damp)	32 ft / 9.75m	1,600 sq. ft / 149m²	190 RPM	455	87 Lbs / 40 kg
10 ft / 3.1m	Indoor Only (Damp)	40 ft / 12.20m	2,500 sq. ft / 232m ²	140 RPM	705	94 Lbs / 43 kg
12 ft / 3.7m	Indoor Only (Damp)	48 ft / 14.63m	3,600 sq. ft / 334m ²	110 RPM	675	101 Lbs / 46 kg
14 ft / 4.3m	Indoor Only (Damp)	56 ft / 17.07m	4,900 sq. ft / 455m ²	100 RPM	685	128 Lbs / 58 kg
16 ft / 4.9m	Indoor Only (Damp)	64 ft / 19.50m	6,400 sq. ft / 595m ²	90 RPM	795	135 Lbs / 61 kg
18 ft / 5.5m	Indoor Only (Damp)	72 ft / 22.00m	8,100 sq. ft / 753m ²	80 RPM	730	138 Lbs / 62 kg
20 ft / 6.1m	Indoor Only (Damp)	80 ft / 24.40m	10,000 sq. ft / 929m ²	70 RPM	820	145 Lbs / 66 kg
24 ft / 7.3m	Indoor Only (Damp)	96 ft / 29.30m	14,400 sq. ft / 1,338m ²	60 RPM	975	159 Lbs / 72 kg

COLOURS

When it comes to accessorising your Hunter Industrial Fan, we've got you covered. Whether you are looking for a classic colour upgrade or want to match your company's colour, our powder coat options will accentuate your space, making it all your own. Upgrades standard colours include 11 options. Your options for custom colours are as far reaching as your imaginations.



^{*}Be sure to ask about our custom colour program

TOUCHSCREEN HMI'S AND USER INTERFACE

350 SERIES: 3.5" LCD TOUCHSCREEN DIGITAL CONTROLLER

- Basic fan control
- Daisy-chain up to 5 fans
- · No additional power supply needed
- Faults displayed on screen
- Graphical animations
- Standard: TITAN, ECO
- CAT5 cable included



500 SERIES. 5" LCD DIGITAL TOUCH SCREEN CONTROLLER

- Control, group, schedule, zone up to 30 fans
- · No additional power supply needed
- Password lockout
- Graphical animations
- Simple intuitive user interface
- BMS Integration with optional gateway
- Most cost effective network controller
- CAT5 cable included

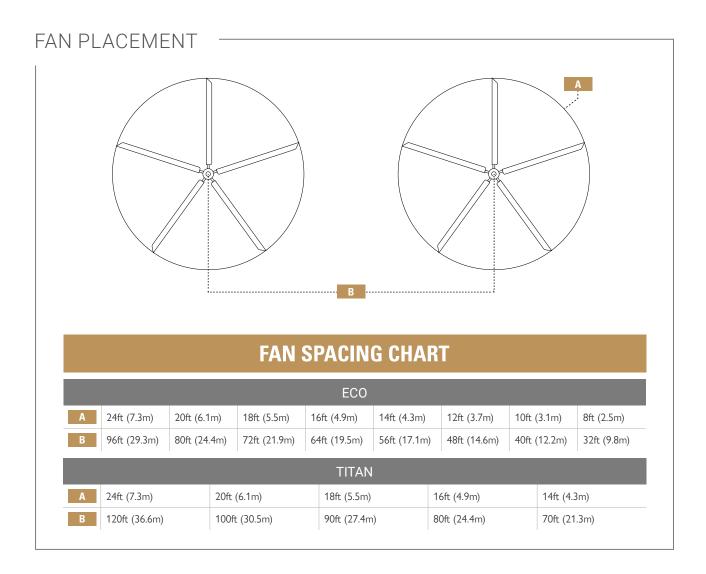


BMS INTEGRATION

- Gateway allows the Fan Network to communicate to both a BAS/BMS and maintain a local HMI controller
- Status of fan is the same at the BAS/BMS and the local HMI controller
- BAS/BMS is lead and its commands will trump locally changed fan behavior at scheduled intervals
- 1 Gateway per network (30 fan maximum)
- Controls Contractor configures via web-interface



APPLICATION







- Downrod minimum length should be 20-25% of the fan diameter installed.
 - The minimum distance from blades to floor MUST be 10' = 3.048m
- The optimum distance from blades to floor = 1 full diameter fan installed.
 - Minimum distance from any obstacle to blades = 2 feet.





LIMITED LIFETIME WARRANTY ON KICHLER® CEILING FANS

The Ceiling Fan Company warrants Kichler ceiling fan products and component parts to the original consumer purchaser or commercial purchaser, as applicable, to be free from defects in material and workmanship for the applicable period specified below.

CEILING FAN MOTOR OR MOTOR-RELATED PARTS

For the lifetime of the ceiling fan, which is reasonably considered to be ten (10) years, from the date of purchase.

LED LIGHT ENGINES AND ELECTRICAL COMPONENTS

Five (5) years from the date of purchase when the ceiling fan containing the LED light engine and electrical components is installed for residential or commercial use by the original consumer purchaser. For commercial purchasers, the warranty period is three (3) years from the date of purchase.

OTHER PARTS

Two (2) year from the date of purchase of the ceiling fan. Covered parts include, but are not limited to, blades, remote controls, down rods, components, housing, or finish. (Finish is subject to how and where the fan is used).

WHAT WE WILL DO

The Ceiling Fan Company, or our trade dealer, at their sole discretion, will repair or replace, free of charge, during the applicable warranty period, any product or component part (as described above) that proves defective in material and/or workmanship under normal installation, use and service. If repair or replacement is not practical, Your supplier may elect to refund the purchase price in exchange for the return of the product. Replacement parts are subject to availability and may differ from those originally supplied. These are your exclusive remedies.

WHAT IS NOT COVERED

The following carry no warranty other than the manufacturer's warranty:

Light bulbs supplied by, but not manufactured by, The Ceiling Fan Company.

This warranty does not cover brass finishes on the products described above, as they are likely to naturally age or tarnish. This warranty does not cover damage resulting from reasonable wear and tear, voltage outside of the standard 220-240v (50hz) range, misuse (including use of the product for an unintended application), abuse, improper packaging of product returned to The Ceiling Fan Company, neglect and improper or incorrect installation, maintenance or repair, including failure to follow the applicable care and cleaning instructions. The Ceiling Fan Company recommends using a professional electrician for all installation and repair of its products. The warranty will not cover replacement installation costs.

WHAT YOU MUST DO TO OBTAIN WARRANTY SERVICE OR REPLACEMENT PARTS

Please contact the distributor or retailer from whom you purchased the product with full details of your fan, proof of purchase and the defect observed. If it is agreed by your supplier, a warranty claim may be made by returning the product along with the proof of purchase (original sales receipt) and a written claim briefly describing the defect.

If the distributor or retailer is not available, or if you have questions about this warranty, please contact us by mail or online as follows (please include your model number and date of purchase):

The Ceiling Fan Company L.L.C., P.O. Box 282188, Dubai, United Arab Emirates

www.theceilingfancompany.com/contact-us/

LIMITATION ON DURATION OF IMPLIED WARRANTIES

Note: Some countries do not allow limitations on how long an implied warranty lasts, so the below limitation may not apply to you. TO THE EXTENT PERMITTED BY LAW, ANY IMPLIED WARRANTY, INCLUDING THE IMPLIED WARRANTIES OF MERCHANTABILITY AND OF FITNESS FOR A PARTICULAR PURPOSE, IS LIMITED TO THE STATUTORY PERIOD OR THE DURATION OF THIS WARRANTY, WHICHEVER IS SHORTER.

LIMITATION OF SPECIAL, INCIDENTAL OR CONSEQUENTIAL DAMAGES

Note: Some countries do not allow the exclusion or limitation of special, incidental or consequential damages, so the below limitations and exclusions may not apply to you. THE CEILING FAN COMPANY SHALL NOT BE LIABLE FOR ANY SPECIAL, INCIDENTAL OR CONSEQUENTIAL DAMAGES (INCLUDING LABOR CHARGES TO REPAIR, REPLACE, INSTALL OR REMOVE THIS PRODUCT), WHETHER ARISING OUT OF BREACH OF ANY EXPRESS OR IMPLIED WARRANTY. BREACH OF CONTRACT, TORT, OR OTHERWISE.

ADDITIONAL RIGHTS

This warranty gives you specific legal rights. You may also have other rights which vary by country. This warranty is not transferable.



LIMITED LIFETIME MOTOR WARRANTY ON HUNTER® CEILING FANS

EXPRESS MANUFACTURER'S GUARANTEE

This Hunter Fan Ceiling Fan or Hunter pole mounted Ceiling Fan ("Ceiling Fan") is guaranteed by the Hunter Fan Company of 2500 Frisco Avenue, Memphis, Tennessee 38114, United States of America ("Hunter"/"we"/"us") for the benefit of the original user or consumer purchaser ("You") against defects in material or workmanship ("Defect"):

- 1. At any time following purchase if such a Defect occurs in relation to the motor of the Ceiling Fan;
- 2. For or a period of two years after the date of purchase for any other Defect. If such a Defect occurs, Hunter will repair or, at our option, replace the Defective part free of charge. Labour to repair the Defective part will, likewise, be provided free of charge.

As part of our desire to improve our products, we may, from time to time, change the products within our range or their component parts. Therefore, if you make a claim under this Guarantee and an identical part or product is not available, we may replace a Ceiling Fan (or any part of that Ceiling Fan) that has a Defect with a similar product (or part) of the same or improved specification.

This Guarantee relates solely to Defects to the Ceiling Fan.

WHAT IS NOT COVERED

This guarantee does not extend to glass globes, light bulbs or to the finish on any metal portion of the Ceiling Fan. The Guarantee does not cover any damage caused to any property by a defective Ceiling Fan.

This guarantee will not apply if:

- (a) The Ceiling Fan is not purchased and installed in the Middle East or Levant.
- (b) The Ceiling Fan is not installed correctly in accordance with Hunter's specifications or instructions; or
- (c) Any fault, defect, loss, damage, injury or claim results from the improper or incorrect use of the Ceiling Fan, improper repairs of the Ceiling Fan by non-authorised persons, the direct or indirect acts of a third party, or any other reason whatsoever with the exception of a Defect in your Ceiling Fan.

The guarantee will no longer be effective if:

- You cease to own the Ceiling Fan
- The Ceiling Fan is moved from the initial location in which it is fitted

HOW DO YOU CLAIM UNDER THIS GUARANTEE?

If you wish to claim under this Guarantee please return the Ceiling Fan to the retailer from where you initially purchased the Ceiling Fan or alternatively to our authorised distributor in the Middle East and Levant, The Ceiling Fan Company LLC (tel: 971 4 366 3961). Your Ceiling Fan should be properly packed to avoid damage in transit and we will not be responsible for any such damage that occurs if you fail to do this. You must provide your sales receipt or other document establishing proof of purchase when claiming under the Guarantee.

STATUTORY RIGHTS

This Guarantee is in addition to, and in no way affects, Your statutory rights.

BUSINESS USE

If you have bought this Ceiling Fan acting in the course of your business, trade or profession, then this Guarantee is in place of and to the extent permitted by law replaces and excludes all other warranties and conditions whether express or implied by common law, statutory or otherwise.

GOVERNING LAW

This guarantee is to be construed in accordance with United Arab Emirates law.

FOR ADDITIONAL INFORMATION REGARDING THE DESIGN CRAFT, PLEASE REFER TO OUR WEBSITE AT: www.hunterfan.com



INDEX

Ahrendale	130
Arcot	98, 100
Bayport	112
Builder Elite	68
Cabo Frio	90
Canfield	120
Colerne	66
Dante	108
Eco (industrial)	178
Eris	134
Ferron	26
Finley	116
Gentry	
Gentry XL	
Harmony	54

Hatteras Bay	50
lmari	24
Industrie II	78
lade	36
Kevlar	132, 158
Lehr	128
Lehr II	142
Link	52
Loki	86
Low Profile III	102
Patio	148
Maribel	144
Monarch II	62
Outdoor Elements II	138, 150
Phree	40

Protos	82
Ridley II	64
Ried	44
Savoy	72
Seville II	104
Sola	160
Sonic	58
Stile	94
Terna	122
Titan (industrial)	176
Trak (commercial)	170
Trimaran	154
Voya	30
Xety	46
Zeus	32





We sell fans by:





Contact Us:

HEAD OFFICE

The Ceiling Fan Company L.L.C., P.O. Box 282188, Dubai, United Arab Emirates T: +971 4 388 3025 F: +971 4 388 3031 E: info@theceilingfancompany.com JORDAN SALES OFFICE

T: +962 79 561 4441 E: christine@elsteadlighting.com